

SCHOOL OF NURSING

Nursing Student Handbook 2023-2024

IVY TECH COMMUNITY COLLEGE SCHOOL OF NURSING STUDENT HANDBOOK 2023-2024

Non-Discrimination and Equal Opportunity Policy

Ivy Tech Community College of Indiana (Ivy Tech) provides open admission, degree credit programs, courses and community service offerings, and student support services for all protected classes – race, religion, color, sex, ethnicity, national origin, physical and mental disability, age, marital status, sexual orientation, gender identity, gender expression, veteran or military status. The College also provides opportunities to students on the same non-discriminatory opportunity basis. Persons who believe they may have been discriminated against should contact the campus affirmative action officer, Human Resources Administrator, or Vice Chancellor for Student Affairs. Ivy Tech is an accredited, equal opportunity/affirmative action institution. For more information review the Student Equal Opportunity, Harassment, and Non-discrimination Policy and Procedures at

https://docs.google.com/document/d/1_tEgc3NcKFTkromsQBpvOHFzzWZiJgRHhrU1nwsAR4g/previe w.

Booklet Disclaimer

This handbook is intended to supply accurate information to the reader. The College reserves the right to change the Program and course requirements; however, every effort will be made to inform students of any program changes. This handbook and its provisions are not in any way a contract between an applicant and the College.

Last Revised: June 9, 2023

Table of Contents

Non-Discrimination and Equal Opportunity Policy	2
Booklet Disclaimer	2
History	5
Accreditation	5
School of Nursing Mission and Vision Statements	5
School of Nursing Metaparadigm Concepts, Curricular Threads, Active Components & Competencie	es 6
School of Nursing Conceptual Model	11
General Education Outcomes	11
ASN Student Learning Outcomes	11
PN Student Learning Outcomes	12
Alignment of Student Services and Resources with Program Outcomes	12
Clinical Experiences	19
Student Health Insurance	21
Liability Statement	22
Financial Information	22
Nursing Program Admission, Progression and Graduation Policies	23
General Program Admission Requirements	24
High School Transcript or High School Equivalency Exam (GED or TASC)	24
General Education Prerequisite Courses	24
Deadlines for completion of Prerequisite Courses	23
Transfer Credit for Prerequisite Courses	24
Mandatory Nursing Information Session	25
TEAS Entrance Test	25
Completing the Online Nursing Application	26
LPN to ASN Transition Track Applicants	26
Medical Assistant to ASN Transition Track Applicants	28
Military Medic/Hospital Corpsman Transition Track Applicants	29
Paramedic to ASN Transition Track Applicants	30
Program Admission Selection Point System	31
General Education Points	32
TEAS Points	32
CNA Certification Points	32

Selection for Admission	37
Reapplication Process	38
College Progression and Readmission Policy	38
Maximum Time Frame for Nursing Program Completion	38
Re-Enrollment in Nursing Courses Following a Period of Non-Enrollment	39
Movement within the Ivy Tech System: Crossover between Nursing Programs	39
Eligibility to Take the Nurse Aide Competency Evaluation (CNA) or Medication Aide (QMA) Final Examination	41
Global Studies Certificate	41
Graduation	42
Attendance Policies	
Dress Code for Clinical Courses	44
Student Rights and Responsibilities	45
Guidelines for Professional Conduct	46
Health Team Code of Conduct	52
Academic Honesty Statement	54
Grading Practices	54
Evaluation of Student Learning	54
Nursing ATI Testing Policy	54
Dosage Calculation Policy	59
U.S. Immigration and Nationality Act	60
U.S Social Security Number Requirements by ISBN	61
Indiana State Board of Nursing Licensure Eligibility	62
Student Requirements Associated with Clinical Affiliation Agreements	62
Criminal Background Checks and Drug Screening	63
Reasonable Suspicion Drug and Alcohol Policy and Testing Guidelines	63
Bloodborne and Airborne Pathogens Exposure Protocol	63
Universal Precautions	66
Essential Functions of Nursing Students	66
Social Networking, Cell Phone and Class Recording Guidelines	71
Program Curricula	73
Nursing Course Contact Hours	73
General Education Courses	75
Nursing Course Descriptions	75
Academic Year 2023-2024 Estimated Program Costs	76

CAMPUS/SERVICE AREA DETERMINED POLICIES

History

The Associate of Science in Nursing (ASN) program was first offered in Lafayette, Indiana, in 1985. The Practical Nursing (PN) program was first established in the early 1970s at the Bloomington, Indiana campus. Currently, the Traditional and LPN to ASN Transitional programs are offered at most campuses across the Ivy Tech statewide system. The PN program is offered across the statewide system as well. The Paramedic to ASN Transition Program is offered at the Terre Haute and Indianapolis campuses.

Accreditation

The College is accredited by the Higher Learning Commission of the North Central Association of Colleges and Schools. The School of Nursing programs are approved by the Indiana State Board of Nursing (ISBN) and are accredited by the National League for Nursing Commission for Nursing Education Accreditation (NLN CNEA).

Higher Learning Commission of the North Central Association of Colleges and Schools 230 S. LaSalle St., Suite 7-500 Chicago, IL 60604-1411 Phone: 312-263-0456 <u>https://www.hlcommission.org/</u>

> Indiana State Board of Nursing (ISBN) Indiana Professional Licensing Agency 402 W. Washington Street, Room W072 Indianapolis, IN 46204 Phone: 317-234-2043 www.in.gov/pla/

National League for Nursing Commission for Nursing Education Accreditation (NLN CNEA) 2600 Virginia Avenue, NW Washington, DC, 20037 Phone: 1-800-669-1656 https://cnea.nln.org/

School of Nursing Mission and Vision Statements

School of Nursing Vision Statement

The vision of the School of Nursing is to be the premier cornerstone of Associate of Science and Practical Nursing program education in Indiana and to prepare nurses to meet the unique health care needs of culturally diverse individuals, communities, and populations through excellence in education and evidenced-based practice.

School of Nursing Mission Statement

The School of Nursing, in accordance with the mission of Ivy Tech Community College, provides quality education and opportunities to acquire culturally and contextually relevant knowledge, skills, and attitudes necessary for intellectual, professional, and personal growth.

To achieve this mission the School of Nursing encourages lifelong learning and prepares graduates who will competently practice evidence-based nursing within complex community, state, national, and global environments, understand the significance of evolving healthcare technology, and apply both professional and ethical principles with sensitivity to the diverse needs of individuals, groups, and communities.

School of Nursing Metaparadigm Concepts, Curricular Threads, Active Components and Competencies

The School of Nursing at Ivy Tech utilizes the metaparadigm concepts of individual, environment, health, and nursing to provide a framework which guides the organization of the curricula. Relative threads are infused throughout the curricula and include: professionalism; leadership; interprofessional communication and collaboration; patient-centered care; cultural competence; scholarship and evidence-based practice, and critical thinking. Further, the active components of student, faculty, and nursing education are defined by our beliefs about the interrelationships between these overarching themes.

Metaparadigm Concepts

- Individual the recipient of nursing care or service. Individuals are often referred to as patients or clients. "The term patient has ancient roots in suffering, for millennia the term has also connoted one who undergoes medical treatment. Yet, not all who are recipients of nursing care are either suffering or receiving medical treatment. The root of client implies one who listens, leans upon or follows another. It connotes a more advisory relationship, often associated with consultation or business. Thus, nursing serves both clients and patients. Additionally, patients and clients can be individuals, families, groups, communities, or populations" (ANA, 2015, p. xi). Patients may function in independent, or dependent roles, and may seek or receive nursing interventions related to disease prevention, health promotion or maintenance, illness, and end-of-life care.
- **Environment** "The surrounding context, milieu, conditions, or atmosphere..." (ANA, 2010, p. 64) in which both a registered nurse and practical nurse practices.
- **Health** "Health is a state of complete physical, mental and social well-being and not merely the absence of disease or infirmity. The enjoyment of the highest attainable standard of health is

one of the fundamental rights of every human being without distinction of race, religion, political belief, economic or social condition" (WHO, 2014, p. 1).

• **Nursing** – "the protection, promotion, and optimization of health and abilities, prevention of illness and injury, alleviation of suffering through the diagnosis and treatment of human response, and advocacy in the care of individuals, families, groups, communities, and populations" (ANA, 2015, p. 44).

Curricular Threads

- **Professionalism** Professionalism is the accountable and responsible behavior of a nurse through internalization of self-evident core values and ethical codes of conduct learned through experience, reflection and growth while working to improve patient outcomes and promote the ideals of the nursing profession (NLN, 2014).
- Leadership is a complex, multifaceted phenomenon in which the vision of goals are communicated through value affirmation, motivation, stewardship, management, and development of followers (NLN, 2013b).
- Inter/Intraprofessional Communication & Collaboration --Nurses "communicate with patients, families, communities, and other health professionals in a responsive and responsible manner that supports a team approach to the maintenance of health and the treatment of disease" (Interprofessional Education Collaborative Expert Panel, 2011, p. 23). Interprofessional collaboration includes components of "knowledge of professional roles and responsibilities, effective communication, conflict resolution, and shared decision making" (IOM, 2011, p. 203). Interprofessional communication and collaboration occurs between individuals from the same professional education and background.
- **Patient Centered Care** recognizes the patient or designee as the source of control or full partner in providing compassionate and coordinated care based on respect for patient preferences, values, and needs. Patient centered care incorporates current evidence-based practices and critical thinking techniques to develop plans of care; communication practices to foster effective interdisciplinary collaboration that includes patients and family members in planning and delivering quality care; and, promotion of a culture of caring and advocacy that demonstrates respect for individual patient preferences, values, needs, and the diversity of the human experience (QSEN, 2014).
- **Cultural Competence** is understanding of the perspectives, traditions, values, practices, and family systems of culturally diverse individuals, families, communities, and populations for whom they care, as well as a knowledge of the complex variables that affect the achievement of health and well-being (Douglas, et. al., 2011, p. 320). "Culture is often described as the combination of a body of knowledge, a body of belief and a body of behavior. It involves a number of elements, including personal identification, language, thoughts, communications, actions, customs, beliefs, values, and institutions that are often specific to ethnic, racial, religious, geographic, or social groups. For the provider of health information or health care, these elements influence beliefs and belief systems surrounding health, healing, wellness, illness,

disease, and delivery of health services. The concept of cultural competency has a positive effect on patient care delivery by enabling providers to deliver services that are respectful of and responsive to the health beliefs, practices and cultural and linguistic needs of diverse patients" (National Institute of Health, 2015).

- Scholarship and Evidence-Based Practice Scholarship are those activities that systematically advance the teaching, research, and practice of nursing. These activities produce knowledge that supports the transfer of the science and the art of nursing from the expert (faculty) to the novice (student), and advances the clinical knowledge in the discipline (AACN, 2015). Evidence-Based Practice "integrates best current evidence with clinical expertise and patient/family preferences and values for delivery of optimal health care (QSEN, 2014). Through faculty scholarship activities and student inquiry, evidence-based practice is integrated throughout the curriculum.
- **Critical Thinking -** is the disciplined, intellectual process of applying skillful reasoning as a guide to belief or action. In nursing, critical thinking for clinical decision-making is the ability to think in a systematic and logical manner with openness to question and reflect on the reasoning process used to ensure safe nursing practice and quality care. Critical thinking includes adherence to intellectual standards, proficiency in using reasoning, a commitment to develop and maintain intellectual traits of the mind and habits of thought, and the competent use of thinking skills and abilities for sound clinical judgments and safe decision making. (Foundation for Critical Thinking, 2013).

Active Components

- **Student** –The student is an individual with integrated physiological, psychosocial, cultural, intellectual, and spiritual dimensions. The student brings to the educational process lifelong learning that has occurred as a result of environmental diversity and life experiences. Each student enters the learning process with unique strengths, learning needs, and learning styles. Internal and external environments influence student learning. Through active participation in the educational process, the student will assimilate the knowledge necessary to apply the art and science of nursing to provide collaborative, safe, ethical, culturally competent and holistic care. This includes the development of interpersonal skills, communication skills, caring therapeutic relationships, critical thinking and the use of scientific principles to guide nursing practice. The student is empowered to engage in health promotion through the enhancement of awareness, perception, decision-making, and motivation for learning and the application.
- **Faculty** "The faculty complement includes a cadre of individuals who have expertise as educators, clinicians, and, as is relevant to the institutions mission, researchers. The unique contributions of each faculty member in helping the program achieve its goals are valued, rewarded, and recognized. Faculty are accountable for promoting excellence and providing leadership in their area(s) of expertise. Faculty model a commitment to lifelong learning, involvement in professional nursing associations, and nursing as a career. All faculty have structured preparation for the faculty role, as well as competence in their area(s) of teaching responsibility" (NLN, 2012).

• Nursing Education - Believing that learning is a lifelong endeavor, the nursing curricula at Ivy Tech Community College are designed to prepare students for the role of both the practical nurse and the associate degree nurse to gain the "knowledge, skills, and attitude required to continuously improve the quality and safety of the healthcare systems within which they work" (QSEN, 2015). The nursing curricula is presented in a systematic approach proceeding from simple to complex utilizing Bloom's Revised Taxonomy (NIU, 2015). The sequential presentation of concepts and the correlation between theory and practice are integral components of the curricula. General course concepts include those directed toward promoting, maintaining, and restoring health, as well as supporting death with dignity. Infused throughout the curricula are QSEN and NLN competencies which provide the framework for developing the knowledge, skills, and attitudes to functional as professional nurses and the critical thinking and decision-making skill sets needed for nursing practice. The Student Learning Outcomes guide development of the curriculum.

Competencies

The School of Nursing Student Learning Outcomes (SLOs) are based on the Quality and Safety for Education in Nursing (QSEN) and National League for Nursing (NLN) graduate competencies. The SLOs are used to organize the curriculum, guide the delivery of instruction, direct learning activities, and evaluate student progress.

QSEN Competencies for ASN & PN (QSEN, 2020)

- **Patient-Centered Care** "Recognize the patient or designee as the source of control and full partner in providing compassionate and coordinated care based on respect for patient's preferences, values, and needs".
- **Teamwork and Collaboration** "Function effectively within nursing and interprofessional teams, fostering open communication, mutual respect, and shared decision-making to achieve quality patient care".
- **Evidence-based Practice (EBP)** "Integrate best current evidence with clinical expertise and patient/family preferences and values for delivery of optimal health care".
- Quality Improvement (QI) "Use data to monitor the outcomes of care processes and use improvement methods to design and test changes to continuously improve the quality and safety of health care systems".
- **Safety** "Minimizes risk of harm to patients and providers through both system effectiveness and individual performance".
- **Informatics** "Use information and technology to communicate, manage knowledge, mitigate error, and support decision making".

NLN Competencies for Practical Nursing Graduates (NLN, 2022)

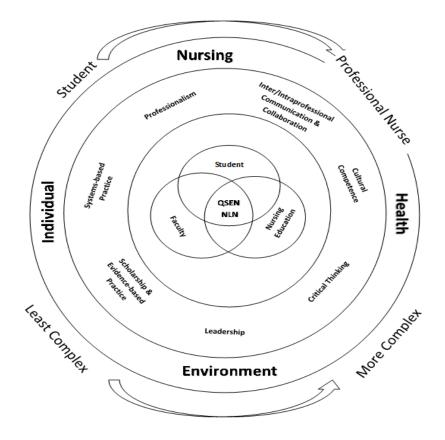
• **Human Flourishing** - "Promote the dignity, integrity, self-determination, and personal growth of diverse patients, their families, and oneself to provide individualized, culturally appropriate, relationship-centered nursing care".

- **Nursing Judgment** "Make judgments in practice, substantiated with evidence, that integrate nursing science in the provision of safe, quality care for diverse patients and their families in collaboration with the health care team".
- **Professional Identity** "Articulate a unique role as a member of the health care team, committed to evidence-based practice, caring, advocacy, and safe quality care, to provide optimal health care for diverse patients and their families".
- **Spirit of Inquiry -** "By collaborating with healthcare team members, utilize evidence, tradition, and patient preferences in predictable patient care situations to promote optimal health status".

NLN Competencies for Graduates of NursingPrograms

- **Human Flourishing** "Advocate for patients and families in ways that promote their selfdetermination, integrity, and ongoing growth as human beings"
- **Nursing Judgment** "Make judgments in practice, substantiated with evidence, that integrate nursing science in the provision of safe, quality care and that promote the health of patients within a family and community context".
- **Professional Identity** "Implement one's role as a nurse in ways that reflect integrity, responsibility, ethical practices, and an evolving identity as a nurse committed to evidence-based practice, caring, advocacy, and safe, quality care for diverse patients within a family and community context".
- **Spirit of Inquiry -** "Examine the evidence that underlies clinical nursing practice to challenge the status quo, question underlying assumptions, and offer new insights to improve the quality of care for patients, families, and communities".

School of Nursing Conceptual Model



General Education Outcomes

Click here for Ivy Tech Community College General Education Outcomes Statement

The link above provides information on the Indiana College Core (ICC). Many of these courses can be taken prior to or following admission into the nursing program. Some college programs may be waived from following all requirements of the ICC.

ASN Student Learning Outcomes

Upon completion of the program, the graduate will be able to:

- 1. Function within the role of the associate degree nurse, incorporating professional, legal and ethical guidelines, to provide collaborative, safe, culturally competent, and holistic patient-centered care.
- 2. Analyze data and the relationships of the biological, psychosocial, cultural and spiritual components of patient needs to improve quality and safety of patient care
- 3. Demonstrate effective use of technology to navigate the electronic health record, communicate with inter/intraprofessional teams, and be involved with decision making in the delivery of quality and safe patient care.
- 4. Integrate current evidence-based practices and critical thinking techniques to develop the patient's plan of care.

- 5. Utilize communication practices that foster effective collaboration with patients, families and the inter/intraprofessional team for planning and delivery of quality patient care.
- 6. Promote a culture of caring and advocacy that demonstrates respect for individual patient preferences, values, needs and the diversity of the human experience.
- 7. Assume accountability and responsibility in fulfilling the role of the associate degree nurse, through personal and professional growth, integration of current evidence-based practice and understanding of multiple dimensions of patient-centered care.
- 8. Provide leadership in a variety of healthcare settings to diverse patient populations.

PN Student Learning Outcomes

Upon completion of the program, the graduate will be able to:

- 1. Function within the role and scope of practice of the practical nurse, incorporating professional, legal and ethical guidelines, to provide collaborative, safe, culturally competent, and holistic patient-centered care.
- 2. Recognize and describe the relationships of the biological, psychosocial, cultural and spiritual components of patient needs to improve quality and safety of patient care.
- 3. Demonstrate effective use of technology to navigate the electronic health record, communicate with inter/intraprofessional teams, and support decision making in the delivery of quality and safe patient care.
- 4. Integrate current evidence-based practices and critical thinking techniques to contribute to the patient's plan of care.
- 5. Utilize communication practices that foster effective collaboration with patients, families and the interprofessional team for planning and delivery of quality patient care.
- 6. Promote a culture of caring and advocacy that demonstrates respect for individual patient preferences, values, needs and the diversity of the human experience.
- 7. Assume accountability and responsibility in fulfilling the role of the practical nurse, through personal and professional growth, integration of current evidence-based practice and understanding of multiple dimensions of patient-centered care.
- 8. Manage care in a variety of healthcare settings for diverse patient populations through the process of planning, organizing and directing.

Alignment of Student Services and Resources with Program Outcomes

A wide variety of college and career services are available to all Ivy Tech students through the main Ivy Tech website at <u>http://www.ivytech.edu.</u>

ASN Program Outcomes	 semesters, beginning with enrollmet periods of non-continuous enrollmet within 5 semesters, beginning with including periods of non-continuous Pass rate: The program's annual IS NCLEX-RN pass rate will meet or Employment rate: 70% of graduate twelve months following graduatio Graduate satisfaction: At least 70% preparedness, knowledge, skills, an as 3.5 or higher on a 5.0 scale. Employer satisfaction: At least 70% level of preparedness, knowledge, skills, an as 3.5 or higher on a 5.0 scale. Employer satisfaction: At least 70% level of preparedness, knowledge, skills, an as 3.5 or higher on a 5.0 scale. Employer satisfaction: At least 70% level of preparedness, knowledge, skills, and attitudes in the first program's annual ISBN PN pass rate will meet or exceed accree Employment rate: 70% of graduate rest months following graduation. Graduate satisfaction: 70% of graduate knowledge, skills, and attitudes in the scale. Employer satisfaction: 70% of employ 	BN pass rate (80% standard) and three (3)-year average exceed accrediting organization standards. respondents will be employed in nursing within six to n. 6 of graduate respondents will rate their overall level of d attitudes in the role of the entry-level registered nurse 6 of employer respondents will rate graduates' overall skills, and attitudes in the role of the entry-level a 5.0 scale. actical nursing students will graduate within 5 semesters, nursing (NRSG) course, not including periods of non-
Service	Short Description of Service	Alignment/Rationale for Service Category of support for program outcomes: S=Student I=Institutional F=Faculty C=Communities of Interest
About (Ivy Tech)	General landing page for the College that describes Ivy Tech. <u>https://www.ivytech.edu/about/index.ht</u> <u>ml</u>	 Description of a community college (S, I, F, C) History of Ivy Tech (S, I, F, C) Ivy Tech's accreditation in higher education (S, I, F, C) Ivy Tech's Mission (S, I, F, C) Supports ASN & PN Program Outcomes: 1, 3, 4 & 5
Academic Advising and Mentoring	Academic advising is free and open to all current and prospective students. Program and discipline-specific advising is provided to answer student questions about classroom content and tutoring	 Academic advising helps students plan what courses to take in preparation for application to the nursing programs. (S, I, C) Academic advising enhances program completion by instructing students what courses to take while in the

	related to assigned course load. Mentoring supports students in	program and making sure that students are on track for graduation. (S , I , C)
	managing their own learning, meeting career goals, and developing their skills.	 Provides opportunities for early intervention for students struggling with course content to ensure timely completion and/or progression toward graduation. (S, I, C) Assists students to access available internal and external resources that enhance their education. (S) Helps students identify other experiences that will enhance their life, educational, and cultural goals. (S) Supports ASN & PN Program Outcomes: 1 & 4
Alumni	The Ivy Tech Alumni Association is the	 The alumni association helps alumni of Ivy Tech to
	official alumni network for Ivy Tech and serves more than 500,000 alumni, the College, and students. Information regarding Ivy Tech's Alumni Association can be found at: <u>https://www.ivytech.edu/alumni/index.ht</u> <u>ml</u>	 The addition association helps addition for ivy Tech to support the vision of the College. (S, I, C) The purpose of the alumni association is to: support and advance the mission of the College; foster a spirit of pride and loyalty for the College; develop programmatic outreach for alumni participation; communicate achievements and the needs of the College; promote and advance the interests and general welfare of the College; participate in fundraising for the Ivy Tech Foundation; and recognize personal and professional achievement of the Ivy Tech Community College alumni. (S, I, C) All of the purpose statements and strategies increase prospective, current and alumni student satisfaction with the college and their program of study by enhancing engagement with the college community. (S, I, C)
IvyLearn	IvyLearn (Canvas®) is the learning management system utilized in the delivery of course materials and content across all Ivy Tech courses.	 All courses within Ivy Tech utilize Canvas® for course delivery or support to include posting of course materials, emailing/messaging, course discussions, assignment submission, and grading. (S, I, F) Nursing courses at Ivy Tech utilize Canvas® in conjunction with the face-to-face course as a method of student support of learning. (S, I, F) Supports ASN & PN Program Outcomes: 1 & 4
Bookstore	College bookstores on campus and online.	 Bookstores on campuses and online provide the students opportunities to purchase or rent their instructional materials, which are essential to successful completion of their courses and program. (S, I) Having a college bookstore also allows many students to utilize financial aid to purchase their books, supplies, and other instructional materials, which otherwise may present a burden and barrier to completion, if not financial aid eligible. (S, I) Supports ASN & PN Program Outcomes: 1 & 4
Ivy+ Career Link	Students and employers have access to career services in each region with additional information online at	• The college provides career development opportunities at the central and regional levels to include items such as resume writing, interviewing skills, professional dress,

	https://www.ivytech.edu/career- development/index.html	 connections with potential employers, job fairs, live and virtual job boards, and many other services to support program outcomes of employment of nursing graduates after their education completion. (S, I, F, C) The career development page also has information for employers and allows them to post position openings for current students/alumni to view through Hire Ivy to foster employment rates of Ivy Tech nursing graduates. (S, I, F, C) Supports ASN & PN Program Outcomes: 1, 3, 4, 5
Childcare	Childcare support services available to qualifying Ivy Tech students through the Child Care Development Fund (CCDF). Other child care services may be provided at various campuses. Information about CCDF is available online at <u>https://www.ivytech.edu/childcare/index.</u> <u>html</u> . Contact your local campus IvyCares representative for campus specific child care information.	 Childcare supports students by allowing them to have safe, consistent childcare for their children while they are trying to complete school and work toward achieving their goals within the nursing program. (S) Supports ASN & PN Program Outcomes: 1 & 4
Clinical facilities	Various clinical facilities throughout the statewide system allow for completion of academic competencies related to applied clinical skills in the ASN and PN programs. Student clinical experiences are provided through affiliation agreements obtained with clinical agencies. These agreements outline the responsibilities and privileges of both parties. In off-campus settings, it is required that faculty and students shall conform to all policies of the affiliating agency, including drug screening, criminal background checks, physical examination, immunization records, tuberculosis screening, and certification in basic life support.	 Supports program outcomes by allowing students to integrate and practice didactic learning in a variety of diverse clinical settings (S, C) Includes various in-patient, outpatient, and observational sites to support clinical learning objectives, which in turn support attainment of the student learning outcomes and program outcomes (S, C) International travel enriches the student college experience, enhances awareness of global healthcare concerns, and creates meaningful linkages through culturally diverse interactions. (S, F, C). Partnerships with clinical affiliates allow students to experience various types of nursing, participate in numerous caregiving opportunities, and develop and refine clinical skill sets necessary for employment as a nurse following program completion. (S, C)
College Program Information	The college website offers a listing of all degree and program options throughout Ivy Tech, with embedded links, to provide information about the various programs of study <u>https://www.ivytech.edu</u> An answer center provides campus- specific information with live chat options.	 All information on the general site supports nursing program outcomes by providing essential information regarding the College and its programs to potential students (S, I, F, C) Supports ASN & PN Program Outcomes: 1 & 4
College & Program	Information is available online at the college website and in person at the	• Allows students to apply to the college online application at any of the campuses. (S , I , F , C)

Enrollment/ Application Information	regional campuses regarding application to the college. <u>https://www.ivytech.edu/apply-now/</u> Information for each School is also available online at the college webpage and program specific webpage <u>https://www.ivytech.edu/programs-a-</u> <u>z/index.html</u> Students can apply online at https://apps.ivytech.edu/apply/NursingA ndHealthScience	 Admission to the college is the first step toward programmatic application for limited enrollment programs, such as nursing. (S, I, F, C) Information on the nursing web page provides students with information regarding requirements to apply to the nursing programs including: admission testing (TEAS Test) and prerequisite courses (S, I, F, C) Supports ASN & PN Program Outcomes: 1 & 4
Disability Support Services	Accommodations and support for students with disabilities provided. https://www.ivytech.edu/dss/ An Office of Disability Support Services (DSS) is located on each of the College's campuses.	 The mission of DSS is to provide access to College programs, services, activities, and facilities for students with disabilities; to provide student advocacy; to encourage the highest levels of academic and personal achievement; and to advocate for an accessible environment for students, faculty, staff, and visitors.(S, I) Students admitted to the School of Nursing must be capable of fulfilling the Essential Functions of Nursing Students included in this booklet. DSS provides assistance to students, who qualify for reasonable accommodation under the Americans with Disabilities Act (ADA), and Sections 504 and 508 of the Rehabilitation Act. Reasonable accommodations may be granted, based upon verification with appropriate documentation, for chronic illnesses, neurological conditions, learning disabilities, psychiatric illnesses, mobility impairments, and other conditions or impairments that limit one or more of life's major activities. Please refer to the College's Documentation Guidelines for specific information on requesting reasonable accommodations. Students are responsible for contacting the campus Disability Support Services representative to request accommodations; any information shared will be kept confidential unless the student authorizes release and exchange of specified information. Every effort will be made to provide reasonable accommodations in a timely manner. Documentation of disability must be on file with the Disability Support Services office prior to services being provided. Late requests may delay accommodations. In accordance with the above procedure, federal guidelines and respect for individual privacy, no action will be taken without a specific request.

Diversity, Equity, & Belonging	Ivy Tech Community College is committed to a diverse and inclusive educational environment that extends beyond tolerance to respect and affirms human difference. General diversity, equity, and belonging information can be found at <u>https://www.ivytech.edu/diversity/</u>	 Website information includes the commitment of Ivy Tech to a diverse and inclusive educational environment. (S, I, F, C) Includes Ivy Tech's non-discrimination policy (S, I, F, C) Provides specific links to various campuses for more local resources (S, I, F, C) Diversity information and strategies promote inclusivity and acceptance of all students, and supports program outcomes by promoting greater student, faculty, and graduate satisfaction. Supports ASN & PN Program Outcomes: 1, 4, & 5
Enrollment/ Registration	Information is available online at the college website and in person at the campuses. Students can apply online at the college webpage. Information for each School is also available online at the college webpage and program specific webpage. https://www.ivytech.edu/how-to-enroll/index.html	 Enrollment is the first step toward completion of a certificate or degree attainment in the nursing programs. (S, I) Students must be admitted to the college to begin progression toward admission in limited enrollment programs, such as nursing. (S, I) Supports ASN & PN Program Outcomes: 1, 2, & 4
How to Pay Financial Aid	Website includes information such as: options to pay for college; financial aid information; applying for financial aid; tuition & fees; and complete online instructions for financial information at <u>https://www.ivytech.edu/financial-</u> <u>aid/index.html</u> and financial aid personnel to assist in students applying for financial aid at each campus.	 Paying for college is an important consideration for many students to enroll and complete a degree. (S, I) Multiple options to pay for college is essential to student outcomes, as many students cannot complete without such services. (S, I) Extensive resources are important to help students understand and navigate the financial aid requirements so that they have funds available to pay for their education. (S, I) Supports ASN & PN Program Outcomes: 1 & 4
Instructional Support & NCLEX Preparation	Additional instructional supplies/resources that help support curriculum content and prepare nursing students for the NCLEX. Includes: ATI's Comprehensive Assessment and Review Program (Basic Package); ATI Live & Virtual Reviews	 Provides students in nursing programs additional opportunities and support to practice NCLEX-style questions in preparation for the NCLEX. (S, F) Provides additional opportunities for faculty to assess student knowledge of programmatic content and concepts. (S, F) Provides additional opportunities to remediate and reinforce programmatic content. (S, F) Students have achieved higher rates of first-time NCLEX pass rates following the implementation of these methods of instructional and NCLEX preparation support. (S, F) Supports ASN & PN Program Outcomes: 1, 2, & 4
Library/ Resource Services	Library/Resource services are available online at <u>http://library.ivytech.edu/c.php?g=42910</u> <u>0&p=2927303</u> and on each campus as a source of instruction and assistance in	 The library webpage includes links to all of the different regional campuses libraries online. (S, F) The library provides resources and services to assist students and promotes positive student learning outcomes. (S, F) Supports ASN & PN Program Outcomes: 1 & 4

Physical	the use of resources and services to students, faculty, and staff. Classrooms, labs, instructional spaces	 Supports program outcomes to allow content 			
Resources	and equipment utilized to support programmatic course offerings.	 Supports program outcomes to allow content presentation in a variety of settings and with the use of numerous resources. Supports ASN & PN Program Outcomes: 1 & 4 			
Testing Centers	Provide accommodations and a process, procedure and location for students who require special testing areas, late exams, limited program initial entrance testing, and other proctored testing situations.	 Testing centers allow students to test in a center at their home campus and at other campuses, as needed. (S, I, F) Provides students opportunities to schedule testing appointments online (S, I, F) Provides a consistent process related to testing (S, I, F) Supports ASN & PN Program Outcomes: 1 & 4 			
Remediation Advising & Student Success Plans	Remediation, Advising, and Student Success Planning is a system of support for the student. Any significant areas identified for improvement may require remediation and implementation of a Student Success Plan. The implementation of a Student Success Plan is made collaboratively with careful examination of the individual situation and student outcomes. It involves input from the nursing student, nursing faculty, and/or assigned faculty advisor. It is always made in the best interest of the student. All students must achieve a "C" or higher (75% or greater) in all required courses in the ASN and PN programs.	 The purpose is to help struggling students with remediation efforts designed to provide advising, remediation, and guidance to enhance knowledge, skills, attitudes, critical thinking, application of course concepts and achievement of student outcomes. (S, F) The faculty seeks to ensure that each student successfully completes our program(s), and is ready to enter the nursing profession having assimilated all knowledge, skills, and dispositions essential for the future nurse. (S, F, C) The goal of a Student Success Plan is to enhance student learning of course concepts and assist in achievement of student learning outcomes. (S, F) 			
Service Engagement	Service initiatives allow students to learn more about themselves and the world around them. Students are able to participate in a variety of community opportunities from one-time service projects to long-term service partnerships. Check with the Student Life Office at your campus to learn more about service engagement opportunities.	 Involvement in service is an important aspect of becoming a well-rounded citizen. Service opportunities are available through classroom activities, involvement in student organizations, or through campus and College-wide events like Ivy Tech Days of Service. (S, I, C) Supports ASN & PN Program Outcomes: 4 & 5 			
Skills Labs	Provides physical space for students to practice and demonstrate nursing skills. Includes static mannequins, skill models and simulators, and nursing supplies and equipment to develop and demonstrate skill proficiency within the nursing programs.	 Skill competency is introduced into the ASN and PN programs in the first semester and continues as students progress toward completion of programmatic outcomes. (S, C) Competent caregivers contribute to both graduate and employer satisfaction (S, C) Supports ASN & PN Program Outcomes: 3, 4, & 5 			

Simulation	Provides opportunity for students to be involved in patient care experiences they may otherwise not experience in actual clinical settings. Simulation offers the ability to assess student clinical judgment and critical thinking without jeopardizing patient safety.	 Simulation provides high impact, low exposure opportunities to students, while reinforcing best practices in patient care, in a safe environment.(S, C) Students that have a variety of clinical opportunities are better prepared to handle the expectations of employers. (S, C) Supports ASN & PN Program Outcomes: 4 & 5
Student Life	There are multiple student activities available including student governance groups, student organizations, leadership development/academy, sports activities. www.ivytech.edu/student-life/index.html	 Student Life activities increase student engagement within the college and program. This improved engagement helps to improve student completion and promotes improved satisfaction with the program. (S, I, C) Engagement with activities while in program increase graduate appeal to employers, as they develop transferable skills during these activities.(S, C) Supports ASN & PN Program Outcomes: 3, 4, & 5
Technology	Technology is utilized to support the teaching, learning, and evaluation of students in the ASN and PN programs. Examples include Electronic Health Record documentation, medication delivery systems, simulators, virtual clinical activities, as well as various technologies used within the classroom.	 Opportunities to engage in technology used in the workplace increases graduate and employer satisfaction. (S, C) Opportunities to engage in the use of technology also increases employment rates, as graduates of the ASN and PN programs are in higher demand and more competitively placed for open positions. It also assists with orientation, as students have experience with the various technologies used in healthcare settings. (S, C) Supports ASN & PN Program Outcomes: 3, 4, & 5
Title IX	Title IX of the Education Amendment Act of 1972 prohibits discrimination based on sex in education programs and activities that receive federal financial assistance. The college has put into place policies to protect Title IX rights of students, faculty, and staff. See ASOM 5.15 and 9.3.	 As required by Ivy Tech Community College does not discriminate on the basis of sex, including sexual harassment, in its educational programs and activities, including employment and admissions.
Tutoring	Tutoring Centers provide services to all students cost-free on a variety of subjects as well as program specific tutoring by faculty and peer tutoring.	 Tutoring provides students additional assistance with content mastery. This enhanced understanding may help students successfully complete their courses and subsequently, the nursing programs. (S, I, F) Supports ASN & PN Program Outcomes: 1, 2, & 4
Writing Center	Citation guides (MLA, APA, etc.), Noodle Tools (help create citations) and Tutor.com through the IvyLearn [®] system. These resources are available to all students for any writing needs, including assistance for ESL writing support.	 Written communication is a key component of professional nursing practice. Having resources that assist with development of this skill helps students progress toward meeting this programmatic outcome. (S, C) Effective written communication is not only a programmatic outcome, but also a transferable skill, sought after by employers of nursing graduates. (S, C) Supports ASN & PN Program Outcomes: 1 & 4

Clinical Experiences

Teaching and Clinical Facilities

All facilities and resources of Ivy Tech are available to nursing students. Students are encouraged to use support services available at the home campus, as well as online. Instructional support services include among others: tutoring and learning centers, the Ivy Tech Virtual Library, campus libraries, and use of IvyLearn to enhance course delivery.

Student clinical experiences are arranged by program faculty and affiliation agreements obtained with clinical agencies. These agreements outline the responsibilities and privileges of both parties. In an off-campus setting, it is the policy of the College that faculty and students shall conform to all policies of the affiliating agency, including drug screening, criminal background checks, physical examination, immunization records, tuberculosis screening, and certification in basic life support.

Clinical hours and days will vary by course and section. Early morning, evening or weekend clinical rotations may be required in some clinical areas. The hour length of the clinical day may vary by group, rotation or facility assignment. Clinical shift length may range from 4 hours -12 hours per day. Changes may be made to clinical times or sections with limited notice due to space restrictions. Clinical assignments are made with the rules imposed by clinical site/space availability. Student requests for modification to posted clinical course sections/locations are problematic and seldom possible. In order to meet student learning needs, program objectives, and clinical site restrictions, students will be assigned to sites/times as deemed appropriate by the school dean.

Release of Information

Enrollment in the nursing program requires participation in clinical educational activities at certain health care provider locations, including but not limited to hospitals, nursing homes, physical rehabilitation centers and other health clinics. Clinical locations require proof of immunity to certain infectious illness, tuberculosis screening, and documentation of criminal background checks, drug screening, and student capability to perform essential nursing functions. Ivy Tech may disclose such personal protected information to such clinical locations as necessary for student participation in said health care related instructional program. This authorization extends indefinitely and may be revoked at any time by providing written and signed notice to Ivy Tech. Refusal to authorize release of this information may result in inability to participate in clinical experiences and may result in withdrawal from the nursing program.

Students should be aware that the School of Nursing Faculty may copy student assignments from any NRSG course taken during the time in the nursing program for the process of accreditation.

Transportation

All necessary transportation to clinical experience is the student's responsibility and is not provided by the school. Students are expected to comply with parking designations. Handicapped parking spaces and visitor areas are reserved for those purposes, and vehicles improperly parked in those areas may be ticketed or towed at the owner's expense.

- The College does not guarantee transportation to, from or during any clinical experience.
- The College is not responsible for injury or loss resulting from transportation to, from, or during any clinical experience.
- Student assumes all risks in connection with ride-alongs or transportation to, from, or during any clinical experience.
- The College does not perform nor can it ensure a motor vehicle record check of third-party drivers of clinical affiliates.
- A student who wants to make a complaint or report driver issues should do so promptly by reporting to their instructor.

Student Health Insurance

The College recommends that students carry health insurance. The College does not offer a student health insurance plan for domestic students. The Health Insurance Marketplace is designed to help you find health insurance coverage specific to your needs and budget through either your state or the U.S. Department of Health and Human Services for Medicaid or Medicare programs. Please visit <u>HealthCare.gov</u> for more information, including an online application for health insurance coverage and contact information for local health plan assisters.

Mandatory Health Insurance for International Students (see "Health Insurance" at <u>https://www.ivytech.edu/international-students/index.html</u>).

Accidents and Illnesses

All student accidents or illnesses resulting from coursework or clinical participation must be reported through the Student Accident Report Form available on MyIvy or at <u>www.ivytech.edu/accident</u>. Students are responsible for carrying health insurance and for medical expenses incurred as a result of an accident. The College provides a limited, excess accident insurance policy which may be accessed by completing the accident report form. Please contact <u>risk@ivytech.edu</u> for more information. Please see the <u>Accidents and Illnesses</u> section of the Ivy Tech Community College Student Handbook for more details.

If a student is injured while participating in a College course or College-sponsored activity, the following steps MUST be followed:

- 1. NOTIFY THE INSTRUCTOR OR IVY TECH STAFF IMMEDIATELY.
- 2. Complete the Student Accident Report and Claim Form and submit through the online link provided.
- 3. You should request that the medical provider submit *itemized* bills to the college representative in charge of handling the campus student accident claims.
 - The College's insurance carrier requires and only considers eligible expenses from an itemized bill (HCFA 1500 or UB-92). An itemized bill MUST include the following: Patient's name, date of service, type of service rendered (procedure), nature of condition being treated (diagnosis), provider's name, provider's address and provider's tax identification number. STATEMENTS OR PAST DUE BILLS WILL NOT BE ACCEPTED. IT IS THE STUDENT'S RESPONSIBILITY TO OBTAIN AN ITEMIZED BILL.

4. <u>Not all claims are eligible under this plan. Filing a claim does not guarantee acceptance and payment of claim.</u> Be prepared to pay for services rendered if the claim is denied by the College's insurance carrier OR if the maximum of \$3,000 has been paid through the plan. The student accident plan does not consider sickness as payable under this plan. An example of a claim considered sickness is fainting during a clinical.

Liability Statement

The College maintains Professional Liability insurance that covers the College, students, and instructors of the College with limits in the amount of \$1,000,000 per occurrence and \$3,000,000 aggregate. This coverage extends to clinical experience at an institution other than the College when it is a part of the College training program. Each student may obtain additional individual liability insurance. This coverage does not apply to employment situations such as externships and summer employment.

Housing

Ivy Tech is a commuter college and does not operate residence halls. However, the Office of Student Affairs may be able to respond to questions concerning housing in the community. Ivy Tech accepts no responsibility for locating, approving, or supervising local student housing.

Student Parking

As part of registration, some campuses require students to register their motor vehicles and obtain a parking sticker. A special permit is required to park in spaces for persons with disabilities. Stickers are to be displayed in the vehicle while parked on campus, and students may park only in designated student parking areas. Vehicles improperly parked in areas reserved for the disabled, visitors, or others may be towed at the expense of their owners.

Financial Information

https://www.ivytech.edu/financial-aid

Tuition and Fees - https://www.ivytech.edu/tuition/

Tuition and fees are established by the State Board of Trustees and are subject to change. Expenses will include tuition, fees, books, uniforms, and other materials/equipment for use in the lecture, lab, and clinical areas. Students accepted for admission to the School of Nursing will incur expenses associated with obtaining the required physical examination, immunizations and/or titers, annual drug screenings, criminal background checks, annual influenza vaccination and tuberculosis screening, and Basic Life Support (BLS) for Healthcare Providers certification (accept only American Heart Association (HeartSaver) or American Red Cross Provider with hands-on skill assessment). Students should also anticipate costs associated with applying for licensure upon completion of the program.

Financial Aid - https://www.ivytech.edu/financial-aid

Ivy Tech participates in various types of federal and state financial aid programs that provide assistance to many students. Ivy Tech also provides financial assistance to students from its own resources. Students are encouraged to carefully explore all financial aid options at their campus.

Students must complete the Free Application for Federal Student Aid (FAFSA) to be considered for any form of financial aid. This form is available online at <u>https://www.fafsa.gov</u>. Financial aid is available for both full- and part-time students regardless of age, race or sex. Ivy Tech offers various types of financial aid to students who need assistance to continue their education. Students are encouraged to survey carefully the available financial aid options. Students must be accepted for admission to the college in an eligible program to receive financial aid. For additional information on financial programs administered through the College, please make an appointment to see a financial aid advisor on your home campus.

Many healthcare agencies sponsor tuition assistance and scholarship programs for nursing students. In some cases, scholarships require a commitment to employment following graduation. Inquiries should be directed to the local healthcare agencies.

Financial Obligation

The Bursar's Office is responsible for the collection of any outstanding obligations to the College. A person with an outstanding account will be denied certain College services. For example, official transcripts may not be obtained, registration forms will not be processed, and diplomas will not be issued until outstanding obligations are resolved.

Nursing Program Admission, Progression, and Graduation Policies

The semester of admission to the ASN or PN program is defined as the semester students are enrolled in their first NRSG (nursing) courses. Application for admission and completion of prerequisite general education courses generally begins several months in advance of the actual semester of admission. The School of Nursing is a limited enrollment program with additional admission requirements beyond admission to the College. A selection point system is used for admission/selection decisions. (Refer to the Selection Point System section).

General Program Admission Requirements

- Applicants to the School of Nursing must first complete requirements for admission to the College.
- Applicants transferring general education credits from outside Ivy Tech may be eligible for admission based on grades achieved and validated following review of transcripts.
- Applicants to the School of Nursing must complete the Knowledge Assessment if they do not have previous college credit, an ACT, SAT, or PSAT score. If indicated, students must complete all required developmental courses (OXX) and any required co-requisite courses, prior to admission to the program (the first semester of NRSG courses).
- Applicants must score at the **PROFICIENT level or higher** on the Assessment Technologies Institute, LLC (ATI) Academic Preparedness Category of the Test of Essential Academic Skills (TEAS) to be considered for admission to the ASN or PN programs.

High School Transcript or High School Equivalency Exam (GED, HSE, TASC or HiSet)

Consistent with Indiana State Board of Nursing (ISBN) requirements, a copy of your official completed high school transcript from a state-approved high school or its equivalent, or individual and total High School Equivalency Exam (GED, HSE, TASC or HiSet) test scores must be submitted with the online nursing application and will be maintained on file.

- Current High School students who have not graduated from High School prior to the application deadline may have an extension until August 1 for spring graduates and January 1 for fall graduates.
- Any transcript from outside of the 50 U.S. states, the District of Columbia, American Samoa, Guam, Northern Mariana Islands, and the US Virgin Islands must receive official credential evaluation from a NACES (<u>https://naces.org</u>) approved organization showing the equivalence of a U.S. high school diploma. Official evaluation must be sent directly from the credential evaluator to the Registrar Hub (<u>transcripts@ivytech.edu</u>). A copy of the original high school transcript and the NACES-approved evaluation must be submitted with the nursing program admission application.

General Education Prerequisite Courses

Completion of the following required prerequisite courses with a grade of "C" or higher are required for admission to the ASN and PN programs:

- APHY 101 Anatomy and Physiology I
- ENGL 111 English Composition, and
- PSYC 101 Introduction to Psychology

Deadlines for completion of Prerequisite Courses

In order for prerequisite general education courses to **count towards program admission selection points,** the courses must be completed by the specific deadlines listed below:

- Fall admission completed by the end of previous spring semester
- Spring admission completed by the end of the first 8 week term of fall semester
- Summer admission completed by the end of the previous fall semester.

Pre-requisite courses must be completed by the close of the application system in order for the student to complete and submit their application.

Transfer Credit for Prerequisite Courses

Students interested in having transfer credit applied to their transcript should review <u>ASOM 1.06 Transferring</u> <u>Courses into Ivy Tech</u>. *Transfer courses count toward the maximum allowed attempts for the equivalent course* (see <u>ASOM 3.2 Course Repeat, Drop, Add</u>).

To ensure adequate time for processing of any external college transcripts for points towards admission and/or TEAS test scores, please submit your college transcript and TEAS test by established deadline prior to the application deadline.

All students desiring to have transfer credit applied to their Ivy Tech Transcript must submit transcripts from other colleges to the Registrar Hub for evaluation and addition of potential transfer credit at least one month prior to the application deadline. Adhering to this deadline will help ensure adequate time for evaluation and processing of external college transcripts for prerequisite courses completed at other colleges. This time is needed so that prerequisite course grades can be counted for points toward admission. Students are advised that transfer of separate Anatomy and separate Physiology courses from other colleges will result in a grade of TR assigned as the transfer grade for APHY 101 and APHY 102 courses.

The email address students should relay to their colleges/universities for official transcripts to Ivy Tech is: transcripts@ivytech.edu

The mailing address students should relay to their colleges/universities for hard copies of official

transcripts to Ivy Tech is:

Transcript Processing 9301 E. 59th St. Indianapolis, IN 46216

Applications and all required documentation must be submitted no later than 11:59 p.m., Eastern Standard Time, by the Application Deadline date.

Reminder: When scheduling TEAS tests and for college transcript submissions, please refer to the college calendar on the website for campus open hours and holiday closure information.

Please review <u>ATI TEAS Testing Deadlines & Timing</u> for TEAS deadlines for each application cycle, as the online application Open Dates and the Application Deadline date may vary depending on the College academic calendar.

Please check the <u>website</u> for information about the Nursing Programs and the most current online application information and deadlines.

Mandatory Nursing Information Session

It is the applicant's responsibility to be aware of the most current requirements and curricula available at <u>www.ivytech.edu/nursing</u>. Please review the Nursing Information Session or participate in a face-to-face session (determined by campus) within three months prior to each application period, as acknowledged in the online application.

TEAS Entrance Test

The Test of Essential Academic Skills (TEAS) is used as part of the admissions process by the Ivy Tech School of Nursing programs. See <u>ATI TEAS Testing</u> for more information.

- Information about the TEAS is available at <u>www.atitesting.com</u>
- Study guides are available via campus bookstores and at <u>www.atitesting.com</u>.
- The ATI TEAS may be taken up to two (2) times in a two-year period regardless of the testing location.
- There must be at least thirty (30) days between the test dates for the TEAS. Day of initial testing is day zero. For example, if the initial test is taken January 1st, the next eligible test date is January 31st.
- Applicants must pay the approved testing fee with each attempt.
- TEAS Test scores will be valid for two (2) years from the date of the initial TEAS test for all nursing program tracks and **must be valid through the application deadline date.** TEAS tests that expire prior to the application deadline will be ineligible for consideration towards program admission, even if the student applies prior to the application deadline.
- The TEAS test must include all four test components to be considered valid: Reading, English, Math, and Science. Partial tests will not be accepted.
- Applicants who take the TEAS at schools other than Ivy Tech must contact Assessment Technologies Institute (ATI) to request TEAS test transcript be transferred to Ivy Tech. The student is responsible for payment of the transfer fee. ATI will update the student account so that scores can be transferred electronically. Transfer requests should be initiated well in advance of the application deadline to allow time for account updates.
- Applicants must score at the **PROFICIENT** level or higher to be considered for admission.
- TEAS sub-category scores will be used in the selection point system. (See Program Admission Selection Point System).

- The applicant's **ATI Academic Preparedness Category** appears on the TEAS Score report immediately below the **Adjusted Individual Total Score**. The Adjusted Individual Total Score will be used only as a tiebreaker.
- Applicants whose ATI Academic Preparedness Category is at the Developmental or Basic level will <u>NOT</u> be considered for admission.

Completing the Online Nursing Application

A completed online nursing application, found at

https://apps.ivytech.edu/apply/NursingAndHealthScience must be submitted electronically by the specified deadline date.

- The online nursing application will open two (2) months prior to each application cycle deadline date.
- Applications for the Traditional ASN program from students who are currently enrolled in the PN program will <u>NOT</u> be considered.
- Currently seated Ivy Tech Community College nursing students are not eligible to apply to another campus or nursing program.
- Applicants may not apply to both ASN program tracks (Traditional & Transitional track) at the same time.
- Applicants may apply to both the ASN and PN programs and must include the following information:
 - Completed TEAS test results must be submitted 14 days prior to the application deadline. <u>TEAS</u> results older than two (2) years at the application deadline date will not be accepted.
 - Copy of an official complete high school transcript or its equivalent, which must clearly include the date of graduation/completion, or a copy of a High School Equivalency Exam (GED or TASC) listing the student's name with total and individual GED or TASC test scores and date of completion.
 - Current High School students who have not graduated from High School prior to the application deadline may have an extension until August 1 for spring graduates and January 1 for fall graduates.
- It is the student's responsibility to follow up with the Registrar's office to determine if transfer credit has been awarded and applied to the Ivy Tech transcript.
 - Official transcripts from other colleges/universities and CLEP/DANTES, Advanced Placement, and other test results must be submitted to the Registrar Hub (<u>transcripts@ivytech.edu</u>) at least one (1) month prior to the application deadline for evaluation of general education courses towards program admission and selection points.

LPN to ASN Transition Track Applicants

- Applicants must provide documentation verifying possession of a current, active, unencumbered Indiana LPN and/or compact license, which must be submitted with the online nursing application. Please see the "Process for Verification of LPN License" section for further instructions.
- Students must maintain a current, unencumbered Indiana LPN and/or compact license throughout the program. Any student whose license is not current or is encumbered by any pending disciplinary action by the Indiana State Board of Nursing will not be permitted to progress in the program until such time that a current, unencumbered license is regained. Maximum time frame for completion will not be extended due to such circumstances.
- A copy must be submitted with the application and after each renewal period. Your license will be verified by the School of Nursing.
- The same selection decision scoring process listed above will be utilized to rank-order candidates.

- Verified credit will be awarded for the following first year entry level ASN nursing courses following successful completion (grade of C or higher) of NRSG 122 Introduction to ASN Transition (if more than two years following graduation or an external program graduate), and NRSG 125 LPN Transition to ASN Lab.
 - NRSG 100 Fundamentals of Nursing
 - NRSG 102 Medical-Surgical Nursing I
 - NRSG 105 Medical-Surgical Nursing I Clinical
 - NRSG 106 Pharmacology for Nursing
 - NRSG 110 Medical-Surgical Nursing II
 - NRSG 111 Medical-Surgical Nursing II Clinical
 - NRSG 115 Nursing Lab

Process for Verification of LPN License

Documentation verifying a current, active, unencumbered Indiana Practical Nurse License must be uploaded to the online nursing application for any LPN to ASN Transition Program applicants. This information can be obtained online from The Indiana Professional Licensing Agency (IPLA) through the following process:

Step 1: Go to https://mylicense.in.gov/everification/Search.aspx

Step 2: Enter your first and last name, then click "search"

Step 3: Click on your name to open the full license profile.

Step 4: Screenshot or copy the full license profile that appears on the screen below, then post it in the online application.

DEMOGRAPHIC INFORMATION			
Name:			
ADDRESS INFORMATION			
City/State/Zip:			
LICENSE INFORMATION			
Lic #: Status: Active Method: Examination Extension Expiration Date:	Profession: Nursing Board Issued: 11/22/2022	Type: Licensed Practical Nurse Expiration: 10/31/2024	Secondary: Volunteer Healthcare Registry
DISCIPLINE INFORMATION			
RELATED LICENSES			
Lic #: License Type: Licensed Practical Nurse - Compact	Name: License Status: Active	Relationship: Same Licensee	

Note: The license status <u>must be listed as ACTIVE</u>. Licensees with current discipline such as suspension or probation, or temporary permits/licenses are not eligible for admission into the nursing programs. The LPN to ASN Transition Track application will accept NURSYS verifications of LPN Licensure for those

with Nurse Licensure Compact (NLC) licenses. This information can be obtained through the following process: **Step 1:** Go to <u>https://www.nursys.com/LQC/LQCSearch.aspx</u>

Step 2: Enter your first and last name, license type, and state, then click "search"

Step 3: Click on "view report"

Step 4: Screenshot or copy the full license profile that appears on the screen below, then post it in the online application. The license status must be active and unencumbered.

NAME ON LICENSE	Ө түре	LICENSE STATE	LICENSE	ACTIVE	O LICENSE STATUS	LICENSE ORIGINAL ISSUE DATE	LICENSE EXPIRATION DATE	© COMPACT STATUS
	PN	INDIANA		YES	✓ UNENCUMBERED	11/22/2022	10/31/2024	MULTISTATE

Medical Assistant to ASN Transition Track Applicants

- Medical Assistant to ASN Transition track applicants must provide documentation verifying possession of a current, active, unencumbered CMA-AAMA certification, which must be submitted with the online nursing application.
- The same selection decision scoring process listed above will be utilized to rank-order candidates.
- Medical Assistant to ASN Transition track applicants must maintain a current unencumbered CMA-AAMA certification through the program.
 - A copy must be submitted with the application for admission and after each certification or registration renewal period.
 - Your certification/registration will be verified by the School of Nursing.
 - Any student whose certification is not current or is encumbered by any pending disciplinary action will not be permitted to progress in the program until such time that a current, unencumbered certification or registration is regained. Maximum time frame for completion will not be extended due to such circumstances.
- The same selection decision scoring process and rank ordering of candidates utilized currently for all nursing program applicants will also be utilized in selecting eligible candidates for this program track.
- Verified credit will be awarded for the following first year entry level ASN nursing courses following successful completion (grade of C or higher) of NRSG 122 Introduction to ASN Transition and NRSG 123 MA/Medic Transition to ASN Lab/Clinical.
 - NRSG 100 Fundamentals of Nursing
 - NRSG 102 Medical-Surgical Nursing I
 - NRSG 105 Medical-Surgical Nursing I Clinical
 - NRSG 110 Medical-Surgical Nursing II
 - NRSG 111 Medical-Surgical Nursing II Clinical
 - NRSG 115 Nursing Lab

Process for verification of CMA(AAMA) Certification (Indiana)

Step 1: Go to <u>https://www.aama-ntl.org/contact</u> to find the address to send your inquiry to.

American Association of Medical Assistants

20 N. Wacker Dr., Ste. 1575

Chicago, IL 60606

Step 2: You must write a letter to AAMA requesting a written verification of your status as a certified medical assistant.

The letter must be signed by the person holding the certification in order for the staff at AAMA to provide a verification of certification back to you. Please also provide your mailing address so that the verification can be returned to you.

Step 3: Once verification is received, upload your verification to the online application in the location indicated.

Information Requested for: CMA (AAMA)
State in which certificate/license is valid: USA.
Date issued: 6/14/2019
Expiration Date: 6/30/2024
License Status: Active
Any records of disciplinary action if available: None
Certification Number/License Number: 2510191
CMA (AAMA) status has been awarded to status may be verified online.

Notes:

- 1. Using the link on the AAMA website for verification requests will not result in the proper verification. This link is for certified individuals to request when to renew their certification.
- 2. The certification status **<u>must be listed as ACTIVE</u>**. Applicants with current discipline such as suspension or probation are not eligible for admission into the nursing programs.

Military Medic/Hospital Corpsman to ASN Transition Track Applicants

- Military Medic/Hospital Corpsman to ASN Transition applicants <u>must</u> submit proof of past or present status as having HM3, NER-HM-004, Army 68WM6, or USAF4NO status.
- In addition, applicants will be required to submit verification of employment for two years within the past five years as a military medic/hospital corpsman.
- Required documentation will be uploaded to the online nursing application site for review prior to the beginning of the selection process.
- The same selection decision scoring process and rank ordering of candidates utilized currently for all nursing program applicants will also be utilized in selecting eligible candidates for this program track.
- Verified credit will be awarded for the following first year entry level ASN nursing courses following successful completion (grade of C or higher) of NRSG 122 Introduction to ASN Transition and NRSG 123 MA/Medic Transition to ASN Lab/Clinical.
 - NRSG 100 Fundamentals of Nursing
 - NRSG 102 Medical-Surgical Nursing I
 - NRSG 105 Medical-Surgical Nursing I Clinical
 - NRSG 110 Medical-Surgical Nursing II
 - NRSG 111 Medical-Surgical Nursing II Clinical
 - NRSG 115 Nursing Lab

Paramedic to ASN Transition Track Applicants

- Applicants must provide documentation verifying current, active, unencumbered state and/or national Paramedic licensure through the Indiana Department of Homeland Security or the National Registry of Emergency Medical Technicians.
- The same selection decision scoring process listed above will be utilized to rank-order candidates.
- Applicant must maintain a current, active, unencumbered, state and/or national Paramedic licensure or registration throughout the program. A copy must be submitted with the application for admission and after each Licensure or registration renewal period. Your licensure/registration will be verified by the School of Nursing. Any student whose licensure/registration is not current or is encumbered by any

pending disciplinary action will not be permitted to progress in the program until such time that a current, unencumbered licensure or registration is regained. Maximum time frame for completion will not be extended due to such circumstances.

- Verified credit will be awarded for the following first year entry level ASN nursing courses following successful completion (grade of C or higher) of NRSG 122 Introduction to ASN Transition and NRSG 123 Paramedic Transition to ASN Lab/Clinical.
 - NRSG 100 Fundamentals of Nursing
 - NRSG 102 Medical-Surgical Nursing I
 - NRSG 105 Medical-Surgical Nursing I Clinical
 - NRSG 110 Medical-Surgical Nursing II
 - NRSG 111 Medical-Surgical Nursing II Clinical
 - NRSG 115 Nursing Lab

Process for Verification of Paramedic Licensure:

Step 1: Go the Verification of Licensure request page: https://acadisportal.in.gov/acadisviewer/CertificationLookup/default.aspx.

Step 2: Enter the last name and PSID into the required fields, as well as the recipient and requestor email addresses; then click the submit request button. Only the email address entered into the "Recipient's Email Address" field will receive the requested information. You can enter the same email address into both fields.

Request Copy of Certifications Submit the following information to request a copy of certifications for an individual be sent to a specified email address.						
Certified Individual	Certified Individual List certifications for					
	* Last Name	Johnson				
	* PSID	5555-5555				
* Recipient's Email Address	MyOrgsEmail@ema	Lcom				
* My Email Address	YourEmail@examp					
Required Information		more *	Cancel	Submit Request		

Note: If the last name and PSID are entered incorrectly, the system will respond the same as if all information is correct. Please ensure all data is entered correctly, which includes using the hyphen when entering PSID numbers, as shown in the example above.

Step 3: If all information was entered correctly in the request form, you will receive an email like the one below.

	ninistrator <no-reply@envisagenow.com></no-reply@envisagenow.com>
Certification Veri	fication Request
CERTIFICATION VERIFICATIO	DN REQUEST
The following request for cert	ification information was made:
Last Name:	Johnson
Academy ID:	5555-5555
Recipient's Email Address:	MyOrgsEmail@email.com
Requester's Email Address:	YourEmail@example.com
If you are not the intended rea	cipient or do not know the requester, please ignore this email.
To view the requested inform	ation, please click the following link:
https://acadisportal.in.gov/a	cadisviewer/certificationlookup/Certificateview.aspx?Verify=
(If this does not work, copy a	and paste the entire link into a web browser)

Step 4: Click on the link at the bottom of the email or copy and paste the link into your web browser.

Step 5: Once verification is received, upload your verification to the online application in the location indicated.

Note: Students applying to the LPN to ASN, Medical Assistant to ASN, Military Medic to ASN or Paramedic to ASN transition program tracks must follow the current curriculum of record and are encouraged to meet with their advisor.

Program Admission Selection Point System

General Education Points

- A weighted point system will be used to determine points for the General Education Course component of the selection score points.
- When multiple course attempts are reported on the college transcript(s), the highest earned grade of the first three attempts of a course will be used for the selection decision score (Ws do not count, FWs do count toward the first three attempts).
- Points for general education courses transferred in from other institutions will be awarded based on the grade recorded on the Ivy Tech transcript.
 - It is the applicant's responsibility to ensure that the transfer credit has been applied and to provide the transcript from the other institution by the deadline date.
 - Transfer credit for separate Anatomy and separate Physiology courses will result in a grade of TR assigned on the college transcript.
 - Students may apply to the nursing programs with a TR grade on their Ivy Tech Community College transcript.
- **Points for verified credit** (V) or college credit through Advanced Placement (AP), College Level Examination Program (CLEP), International Baccalaureate (IB), and Dantes Subject Standardized Test (DSST), will be awarded as indicated below.
 - In order for points to apply, students must have taken and passed the AP placement exam and verified credits must appear on the Ivy Tech transcript.

Course	Α	В	С	D/F	TR	V
APHY 101	30	20	10	0	10	N/A
ENGL 111	15	10	5	0	5	10

	_	-	Total Gene	ral Education P	oints Possible:	60
PSYC 101	15	10	5	0	5	10

TEAS Points

Once it has been determined that the applicant has met the minimum eligibility requirement, the following weighted system will be used to determine the TEAS component of the selection score points. See page 30 for detailed description.

Applicants with two (2) valid TEAS score reports available at the application deadline will have the opportunity to self-select which test they wish to apply towards program admission. An entire TEAS score report with all four (4) categories must be selected; selection of subsection scores between two (2) different TEAS tests is not allowed.

Please refer to your home campus school of nursing for specific instructions regarding registering for the TEAS test.

TEAS Component	Weighted Sub-Test Point Calculation	Maximum Points Possible
English & Language Usage	Subsection % score X 0.20	20
Reading	Subsection % score X 0.30	30
Math	Subsection % score X 0.20	20
Science	Subsection % score X 0.30	30
	Total TEAS points possible:	100

Tie Breaker Points

• TEAS Adjusted Individual Total Score

CNA Certification Points

Five (5) optional points may be added to the total admission decision score for applicants of the ASN Traditional or PN programs, with approved documentation of Certified Nurse Aide certification in Indiana, Ohio, Kentucky, Illinois, or Michigan. Documentation verifying a current, active Certified Nurse Aide certification must be uploaded to the online nursing application for consideration. Once approved, five (5) points will be added to the total admission decision score for an ASN Traditional or PN application.

<u>Indiana</u>

This information can be obtained online from the Indiana Professional Licensing Agency (PLA) through the following process:

Step 1: Go to https://mylicense.in.gov/everification/Search.aspx

Step 2: Enter your first and last name, then click "search" (see highlights below).

Step 3: Click on your name in the "Sort Name" box to go to the next screen.

Step 4: Screenshot or copy the full certification profile that appears on the screen below, then post it in the online application.

J IN	<u>l gov</u>						
	State of Indiana						
	DEMOGRAPHIC INFORMATION						
	Name:						
	ADDRESS INFORMATION						
	Chy/State/Sp: County:						
	LICENSE INFORMATION						
	Lic #: Active	Profession: Nurse Aides Issued: Status	Type: Certified Nurse Aide Expiration:	Secondary:			
	Method: Examination	Date:					
	DISCIPLINE INFORMATION						

<u>Ohio</u>

This information can be obtained online from the Ohio Nurse Aide Registry through the following process:

Step 1: Go to <u>https://odh.ohio.gov/wps/portal/gov/odh/know-our-programs/nurse-aide-registry/nurseaideregistry</u>

Step 2: Enter your registry number or enter your first and last name or the last four digits of your SSN, then click "search."

Step 3: Click on your name in the "Sort Name" box to go to the next screen.

Step 4: Screenshot or copy the full certification profile that appears on the screen below, then post it in the online application.



Kentucky

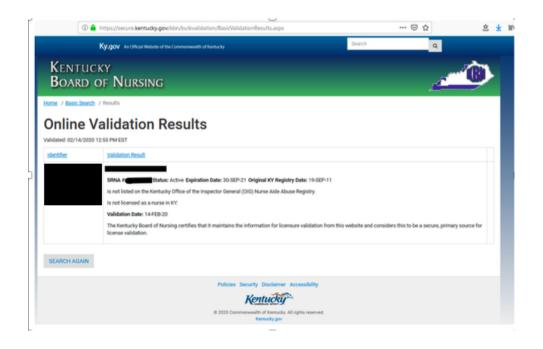
This information can be obtained online from the Kentucky Board of Nursing through the following process:

Step 1: Go to https://secure.kentucky.gov/kbn/bulkvalidation/basic.aspx

Step 2: Enter your identifier number or search by first and last name.

Step 3: Check the box next to your name and click "Validate Selected"

Step 4: Screenshot or copy the full certification profile that appears on the screen below, then post it in the online application.




<u>Illinois</u>

This information can be obtained online from the Illinois Health Care Worker Registry through the following process:

Step 1: Go to https://hcwrpub.dph.illinois.gov/Search.aspx

Step 2: Enter your first and last name, then click "search."

Step 3: Screenshot or copy the full licensure profile that appears on the screen below, then post it in the online application.



<u>Michigan</u>

This information can be obtained online from the Michigan Nurse Aide Registry through the following process:

Step 1: Go to https://registry.prometric.com/publicMI?capctaVisible=Visible&employerId=

Step 2: Complete the security check

Step 3: In the Nurse Aid Search area, enter your certificate number or search by first and last name.

Step 3: Click on your name in the search results to open the full certificate screen

Step 4: Screenshot or copy the full licensure profile that appears on the screen below, then post it in the online application.

Registry 🕈	Home		PROMETRIC
NURSE AIDE		State of Michigan Nurse Aide Registry	
	\bigotimes	State of Michigan Verification Report	
		Email Print	
		Regisity Inquiry Results For: Name& Verification Date: 05/15/2020 02:58 PM Inquiry Status: Found Requested By: Public User	
		Demographic Name : Gender : F	
		Cartification Cartification Cartification Floute : New Original Cartification Date : 01/14/1993 Expitation Date : 02/28/0202 Status : Active Negative Findings : N	
		Last Reported Employment Employee : Hire Date : Termination Date :	
		Examination Training Pogram : UNKNOWN Training Date : Exam Pass Date : 01/14/1993	

Selection for Admission

Application Details-see *How to Apply to Nursing* on the <u>Nursing webpage</u>. It is imperative that students review the information on the web page.

- Students will be able to select up to 3 programs and 3 campuses each.
- Students meeting the stated application deadline are ranked utilizing this point system at the end of the application period.
- Depending on their rank and offers, students could potentially receive multiple offers.
- Once a student accepts 1 offer, then they are immediately withdrawn from all offers.
- A student does have the option to withdraw his/her application entirely from the system. In this case, the student will not be placed back into the application pool for this application cycle.

Admission Offers

- There will be a series of Rounds of Auto-Selection and Rounds of Manual Selection.
- Each round will begin at 6am and applicants will have until 11:59pm the following day to either accept or reject an offer. If a student fails to respond, then the offer will expire.
- If a student rejects or fails to respond to an offer three (3) times, then they will be removed entirely from the autoselection application pool, but will be added back into the manual selection pool for later consideration.
- Manual Selection begins immediately after the end of auto-selection rounds with campus choice each campus choice is considered in order of campus choice ranking
 - Applicants are ranked highest to lowest based on total admission decision scores and offered admission through the online application site based available seats for programs and locations selected.

Acceptance of Offers Not Transferrable

Nursing program seats are not transferrable. The campus of initial acceptance/admission is the campus at which students are expected to complete the program.

Reapplication Process

Students who are not selected for the program may reapply for the next admission cycle. The entire application with documents must be resubmitted with each new application. Previously accepted high school transcripts will not need to be resubmitted.

Additional Admission Requirements

A physical examination, proof of immunization status, criminal background check, drug screening, and Basic Life Support for Healthcare Providers certification are required prior to enrollment in the program. Students will be provided with necessary information to complete these activities from the campus nursing dean/designee following completion of Round 4 Manual Selection. Please see the Criminal Background Check and Drug Screening (ASOM 4.14) policy for additional information.

College Progression and Readmission Policy

Please refer to the <u>Academic Support and Operations Manual</u> for policies related to academic standards, withdrawals, and readmission following dismissal from the College for violations of rules of conduct and/or failure to meet and maintain academic standards. Students enrolled in the School of Nursing must be in good academic standing according to College policy.

Progression in Nursing Courses: Students will need to achieve a cumulative GPA of 2.0 by the end of the first semester nursing courses. In order to progress and complete the nursing program a cumulative GPA of 2.0 must be maintained. Students who withdraw or do not successfully complete a course with a minimum grade of "C" in a required program course will not be allowed to progress to any subsequent courses for which that course is a prerequisite until the course is successfully completed with a grade of "C" or higher. (ISBN 848 IAC 1-2-21). "In order to satisfy the requirements of the college, IVYT 1XX must be completed with a grade of "C" or higher. All general education and nursing requirements must be completed with a grade of "C" or higher."

Students must remain in good academic standing with a GPA of or 2.0 or higher at the end of each semester in order to continue in nursing (NRSG) courses. Companion courses must be taken together at the same campus if both are needed. Companion courses include co-requisite theory and clinical or theory/clinical/lab (example NRSG 110/111).

For ASN program students, the MATH requirement must be completed by the end of the second semester of nursing classes in order to continue in nursing (NRSG) courses.

Maximum Time Frame for Nursing Program Completion

The goal of the nursing programs is to prepare students with the knowledge, skills, and attitudes/behaviors necessary to provide professional, competent, safe, quality patient care. Students are required to complete their nursing program in the maximum time frame listed below. To ensure patient safety, student knowledge, and currency in practice, students who do not complete their program within the maximum time frame will not be allowed to re-apply to any nursing program for two (2) years following leaving the program (based on end of final term of attendance in nursing). Once the two-year mark is met and the student re-applies to the nursing program, no previous nursing course work will apply toward degree or certificate attainment. This will provide sufficient time for review, remediation and development of improved student success skills and competencies necessary to ensure safe, competent patient care.

- The maximum time frame for completion of the Practical Nursing program is six (6) semesters beginning with enrollment in the first nursing course (NRSG)
- The maximum time frame for completion of the traditional ASN program is eight (8) semesters beginning with enrollment in the first nursing course (NRSG)
- The maximum time frame for the completion of the Medical Assistant to ASN, Military Medic to ASN, LPN to ASN and Paramedic to ASN Transition tracks is six (6) semesters beginning with the first nursing course (NRSG)
- NOTE: Maximum time frame does <u>not</u> include semesters in which campus nursing courses are not scheduled.
- Students who leave the program and desire re-enrollment in nursing must contact their campus nursing dean for guidance regarding maximum time frame eligibility.
- Students who drop all nursing courses for the first semester prior to the 10-day drop date are required to reapply to the program of choice during a later application period.

Students may not use re-enrollment requests as a method to complete the program on an accelerated schedule. Program time frames are approved by the Indiana State Board of Nursing and national accrediting bodies and may not be accelerated or shortened.

Re-Enrollment in Nursing Courses Following a Period of Non-Enrollment

The student must remain in continuous enrollment in nursing (NRSG) courses. Continuous enrollment is defined as enrollment in each semester in which nursing (NRSG) courses are offered according to the predetermined campus curricular sequence.

Any student who is not able to maintain continuous enrollment must complete and submit the *Application for Nursing Re-enrollment or Transfer Within Ivy Tech* form (obtained from the campus School of Nursing) to the School of Nursing Department or Program Chair, or Dean, requesting permission to re-enroll in Nursing (NRSG) courses. The following criteria will be utilized for granting permission to re-enroll in nursing courses:

- Re-enrollment/Transfer will be granted only on a space available basis.
- If the number of requests for re-enrollment exceeds course space availability, selection will be based on highest to lowest admission scores to fill available seats with priority given to home campus students.
- Re-enrollment may not be used as a method to complete the nursing program on an accelerated schedule.
- Students requesting re-enrollment in companion courses (example: NRSG 110 AND NRSG 111) must complete both courses at the same campus.
- A returning student is subject to the program policies in effect at the time of re-enrollment.
- Students will be held accountable for knowledge and skills learned in previously completed NRSG and general education coursework. It is the student's responsibility to seek remediation as needed prior to resuming progression in the program.

Movement within the Ivy Tech System: Crossover between Nursing Programs

Movement within the Ivy Tech system between any campus nursing programs is based on the following:

- Clinical space availability
- Submission of the *Application for Nursing Re-enrollment or Transfer Within Ivy Tech* form (available in the campus nursing office) by the student indicating the desire to complete their studies at another Ivy Tech campus
- Academic standing with a cumulative GPA of 2.0 or higher
- Movement will be permitted one time between programs or campuses (if above criteria are met).
- Students moving between programs will be charged and an ATI Basic package fee for the program to which they are moving.

Process for request to move from one campus nursing program to another campus nursing program:

- Notify home dean (or designee) of intent and begin *Application for Nursing Re*enrollment or Transfer
- Determine a campus to take the course or transfer
- Assess potential availability of space in the campus of interest by contacting the dean or program chair.
- If potential space is available, seek signature of receiving dean.
- Submit completed form to home dean for signature.

• Once signature obtained, form is sent to dean at campus of transfer.

Please note: Students must meet affiliating clinical facility requirements in order to be considered for transfer.

Movement within a campus from the PN to the ASN program:

- Transfer from the PN to the ASN program, <u>within the same admission cohort (PN and ASN</u> <u>students taking the same first semester courses as a cohort group)</u>, may occur on a space available basis <u>only at the start of the second semester of nursing courses</u>.
 - PN students who fail a first semester nursing course are ineligible for crossover into the ASN program.
- The Dean or Department/Program Chair will initiate contact with students who are eligible for crossover to offer any available course seats. Information on crossover openings will not be provided on general inquiry.
- Students must have applied to both the PN and ASN program initially to be eligible for consideration for movement from the PN to the ASN program.
- Crossover students will be rank-ordered by their original admission selection decision score, including tiebreaker points when applicable.
- Offers to move from PN to ASN are valid for campus of PN program enrollment only and are non-transferrable to other campuses.

Movement within a campus from the ASN to the PN program:

- Students who are unsuccessful in their ASN program-specific courses may be eligible to transfer from the ASN program to the PN program if home campus space is available.
- Eligibility for crossover must be approved by the campus Dean or Department/Program Chair.
- Transfer must occur in the next available semester of PN programming at the home campus.
- Maximum time frame for PN program completion will <u>restart</u> following admission to the PN program.
- Students crossing over from the ASN to the PN program are required to complete NRSG 112, 113, 116, 117, and 128 in the PN program. All elements of the PN curriculum must be completed.
- To ensure patient safety, student knowledge, and currency in practice, students who do not complete any ASN program-specific course within the maximum time frame will not be allowed to apply to the LPN to ASN Transition program after completion of their PN program for two (2) years following discharge from the ASN program. Previously taken ASN courses (NRSG 126, NRSG 127, NRSG 200, NRSG 201, NRSG 206, NRSG 207, NRSG 208) will need to be retaken upon entry to the LPN to ASN Transition program to ensure maximum time frames are not exceeded.
- Crossover students will be rank-ordered by their original admission selection decision score, including tiebreaker points when applicable.
- Offers to move from ASN to PN are valid for campus of ASN program enrollment only and are non-transferrable to other campuses.

Eligibility to Take the Nurse Aide Competency Evaluation (CNA) or Medication Aide (QMA) Final Examination

Ivy Tech Community College administers Nurse Aide Competency Evaluation and Medication Aide Final Examination for qualified candidates in compliance with Indiana State Department of Health regulations.

If you are currently enrolled in the nursing program and have successfully completed NRSG 100 Fundamentals of Nursing, NRSG 105 Medical Surgical Clinical 1, and NRSG 115 Nursing Lab with a "C" or higher, you may be eligible for the CNA evaluation. Students currently enrolled in the nursing program and have successfully completed NRSG 106 Pharmacology for Nursing with a "C" or higher may be eligible to take QMA written competency evaluation after completion of 40 hours of supervised medication practicum completed outside of the nursing program.

- For the CNA exam: NRSG 100 Fundamentals of Nursing, NRSG 105 Med Surg 1 Clinical and NRSG 115 Nursing Lab
- For the QMA exam: NRSG 106 Pharmacology of Nursing, 40hr medication practicum

If you have any questions, or need more information, please contact Ivy Tech Community College at (317) 917-5948 or email at <u>cna_qma_testing@lists.ivytech.edu</u>, or visit the following websites for additional information: <u>http://www.ivytech.edu/cna/</u> or <u>http://www.ivytech.edu/qma/</u>

Global Learning Close to Home

Global Studies Certificate

Many U.S. businesses are expanding their operations into different areas of the world, so you are very likely to interact with people from other countries and cultures on the job. A Global Learning Certificate may be just what you are looking for!

Ivy Tech faculty members have worked together to redesign curriculum for some of Ivy Tech's business, education, humanities, healthcare, technology and life science courses. These areas are some of Indiana's biggest high-growth sectors of the economy and areas where you need to be able to think critically and in terms of global perspectives and competencies. With the Global Learning Certificate you can apply your knowledge in your own community, throughout the state of Indiana, and around the world!

This certificate will teach you about thriving in a global workforce and how to succeed in a diverse society, which are skills valued in today's competitive job market. You will also have the opportunities for exposure to different cultures through supplemental education experiences, such as studying abroad or taking part in international activities on your campus. A Global Studies Certificate will increase your knowledge and awareness of the world and will make you more marketable in finding a job.

Program Requirements for the Global Studies Certificate:

- Global Studies Orientation meeting to discuss the benefits, and requirements of the certificate
- **Global Studies Electives** 15 credits of global-module courses, many of which are already within the two-year curriculum
- Global/International Resume outlining global experiences and letters of reference

- **Global Studies Capstone Experience** completion of an international project, research, competition, community service, service learning, or travel study experiences
- Global Immersion participation in global, cultural, or diversity related activities which may
 include attending conferences/workshops, completion of the <u>U.S. Institute of Peace</u>
 <u>Certification</u>, becoming a member of a professional or community group, and maybe even an
 international travel experience. Talk to your advisor for more information about your options!
- For more information contact your campus Global Studies Coordinator or see the Global Learning webpage: <u>http://www.ivytech.edu/global-learning/</u>

Graduation

The Indiana State Board of Nursing regulations require that all courses in the nursing curriculum must be passed with a minimum grade of "C" (ISBN 848 IAC 1-2-21). In order to satisfy requirement of the college, IVYT 1XX must be completed with a grade of "D" or higher. All other general education and nursing requirements must be completed with a grade of "C" or higher. Please refer to Section 4 of the College Academic Support and Operations Manual for more information regarding graduation requirements at the following: <u>ASOM 4.25</u>.

Attendance Policies

Regular attendance is expected at scheduled class meetings or other activities assigned as part of a course of instruction. Attendance records are kept by instructors. When personal circumstances make it impossible to attend scheduled classes and activities, the College expects students to confer with instructors in advance. Attendance expectations will be delineated in individual course syllabi.

Absences may be considered by instructors in awarding grades. Students who must interrupt their Ivy Tech education to fulfill Reserve and National Guard annual tour requirements should present official military orders to their instructors prior to departure for duty. Students are not excused from completion of the course work and should make arrangements with their instructors to complete all work

College Attendance

Students are expected to attend class meetings, or other activities assigned as a part of a course of instruction. Instructors are responsible for maintaining attendance records. A statement regarding expectations for class attendance is included in Section 4 of the <u>Academic Support and Operations</u> <u>Manual (ASOM)</u>. Attendance expectations will be delineated in individual course syllabi.

Nursing Classroom and Lab Attendance Policy

Students are expected to attend all lecture and lab sessions. Attendance is necessary to maximize student-learning opportunities. Students who are absent are responsible for missed material. Attendance will be reported for the purpose of financial aid qualification. Specific expectations will be found in each course syllabus.

Clinical Attendance Policy

Clinical courses require that the student be present to effectively evaluate successful achievement of clinical course objectives and concepts, as clinical course objectives cannot be accomplished or evaluated outside the clinical setting. There are no make-ups for missed clinical hours. Therefore, regular clinical attendance is mandatory for successful clinical course and program completion.

• Attendance issues will be reflected in the clinical evaluation grade.

- Absences of 15% 20% of the total clinical course contact hours will result in a mandatory 15% reduction of the final course grade.
- Absence and/or cumulative tardiness in excess of 20% of the total clinical course contact hours will result in a grade of "F" for the course.
- The student will have the option to withdraw from the clinical course and all other co-requisite courses if absence occurs before the final withdrawal date for the course.
- Absence time will be rounded to the next 15-minute increment. Example: if tardy 4 minutes, 15 minutes of absence time will be recorded for the student, if absent 17 minutes, 30 minutes will be recorded.

Tardiness: to clinical experiences jeopardizes continuity of patient care.

- Tardy is defined as not arriving at the designated clinical unit at the assigned start time.
- Tardiness will be counted as absence time accumulating toward the maximum 20% allowable.
- Students who are habitually tardy or leave early (three or more episodes) will receive a student status warning and a mandatory reduction in the final clinical course grade of 10%.
- The maximum grade reduction for absence/tardy is 20%.

Exclusion from Clinicals: Clinical faculty have the authority to exclude a student from a clinical experience. The following is a list of possible reasons for exclusion from clinicals and is not meant to be all inclusive:

- tardiness greater than 30 minutes
- student's lack of preparation for the clinical experience
- student illness
- impairment of the student to perform safely
- failure of a student to follow clinical affiliating agency and Nursing Program policies

If a student is excluded from the clinical day, the student will be counted absent for the total contact hours assigned for the day. Students must remain at the clinical site until dismissed by the clinical instructor. Leaving the clinical site early will be counted in the student's total absence time. Students are not allowed to leave and then return to clinical. Clinical hours will not be made up. Students are responsible for tracking their own absences/tardiness times. Illness, family deaths, accidents, emergencies etc. will not be treated as exceptions. Students are encouraged to conserve absences to cover unforeseen occurrences.

Absence Times by Course

	15% =	20% =
NRSG 105	14.5 hr	19.25 hr
NRSG 111	14.5 hr	19.25 hr
NRSG 113	14.5 hr	19.25 hr
NRSG 117	14.5 hr	19.25 hr
NRSG 123	14.5 hr	19.25 hr
NRSG 127	7.25 hr	9.6 hr
NRSG 201	28.8 hr	38.4 hr

Statewide School of Nursing Dress Code For Clinical Courses

Note – Guidelines for clinical appearance are intended as a guide. Clinical agencies may employ additional restrictions and requirements. Clinical facilities may deny student clinical participation. The attendance policy of Ivy Tech Community College School of Nursing will apply. Faculty reserve the right to send a student home from the clinical day for not adhering to the dress code, attendance policies will apply.

- UNIFORM The official school uniform for clinical experiences is purchased at the home campus bookstore and must be worn at all times in the clinical setting. If skirts are worn, the length must be at or below the knee. Pant legs must not drag along the floor. Uniforms should be clean and wrinkle free. Undergarments must be worn and non-visible. Mental health dress code requirements may vary per campus.
- SHOES Shoes must be leather (leather-like or non-porous), clean and in good repair. Laces must be laundered frequently. No open toed, moccasins, canvas, or backless shoes are allowed. Facilities may limit the use of certain types of footwear. Socks and shoes must be matching in color (black or white) as determined by the service area.
- HAIR Should be clean and neat, secured away from the face to prevent it from falling in front of shoulders during work activities. If hair is secured using bands, pins or barrettes the color must be neutral in color, black, or consistent with the color of the hair. Students must be clean shaven, or beards and mustaches must be clean and neatly trimmed. Head coverings must be addressed with the Department Chair or designee.
- JEWELRY A watch with a second hand may be required. No smart watches are allowed. One plain ring may be worn. No necklaces are allowed. Only one stud earring (gold, silver, or gemstone) per lobe is allowed. Multiple pierced earrings are not acceptable. Gauged ears or other piercings require flesh or clear-colored plugs to be worn. No other jewelry is to be worn.
- COSMETICS should be used in moderation and with discretion. Scented products (examples scented perfume and lotion) are NOT permitted in the clinical setting. Arrival to the clinical site with strong odors will result in exclusion from the day's clinical experience.
- PERSONAL HYGIENE Daily bathing, frequent shampooing, oral hygiene, and use of deodorants are essential practices. Presenting to the clinical site with an offensive body odor will result in being sent home from the clinical site.
- FINGERNAILS are to be kept well-manicured, clean, and short enough to avoid injury to patients. A reasonable length can be measured by viewing the nail from the palm side of hand. Natural nails should not be visible beyond fingertips when viewed from the palm. Nail polish is not allowed. Acrylic/sculpted nails are not allowed.
- TATTOOS Tattoos are permitted; however, tattoos that contain inappropriate language, inappropriate symbols, or symbols or phrases that may be offensive (such as profanity, nudity, or violence) to any segment of our associate or patient population are not permitted. In these

circumstances, the tattoos will be required to be covered. If tattoos are required to be covered, supplies utilized must be provided by the student. Some tattoos may not be permitted by some agencies or may be required to be covered.

- IDENTIFICATION Student identification/facility ID will be determined by the campus program based upon clinical affiliate requirements.
- TOBACCO PRODUCTS Tobacco products of any kind are not allowed in or on the premises of the clinical setting. This includes smokeless tobacco, e-cigarettes and vaping. Students may not smell of any tobacco products. Arrival to the clinical site with tobacco odors will result in exclusion from the day's clinical experience.
- ALCOHOL NO Consumption OF ALCOHOL IN ANY FORM WHILE IN UNIFORM.
- EQUIPMENT- All required equipment (such as bandage scissors, stethoscope, penlight) should be brought to clinical every day.

Student Rights and Responsibilities

Code of Student Rights and Responsibilities

The student appeal process provides the College an appropriate mechanism to deal with violations of student rules of conduct and conversely allows a student with a disagreement to appeal against a College employee's decision affecting that student. The College encourages students to resolve their complaints informally. The informal appeal procedures are designed to accomplish a quick resolution that is most expeditious and effective. Whenever the informal process does not result in a satisfactory resolution, the College formal appeal procedure is also available.

In addition, the grade appeal process provides a mechanism for review when a student believes the final grade he or she received in a course is inaccurate. As with the student appeal process, this procedure encourages students to first attempt to resolve the appeal informally, beginning with the faculty member who issued the course grade.

The reputation of the College and the College community depends in large part upon the behavior and academic achievement of its students. Students enrolled at the College are expected to conduct themselves in a mature, dignified, and honorable manner. While enrolled at the College, students are subject to College jurisdiction. The College reserves the right to take disciplinary action against any student whose conduct, in the opinion of College representatives, is not in the best interests of the student, other students, or the College. Students who are disciplined should expect to find their sanctions enforced at all Ivy Tech campuses. All students are expected to abide by the College rules of conduct. Please refer to the <u>Code of Student Rights and Responsibilities</u>. Expectations for student behavior in clinical settings are governed by clinical agency affiliation agreements, the Health Care Team Code of Conduct, the <u>American Nurses Association Code of Ethics</u>, and the <u>Indiana Nurse Practice Act</u>.

Guidelines for Professional Conduct

Purpose

Safety and security is a top priority, especially in environments where direct, simulated, and/or indirect patient care is provided. It is essential that nursing students recognize and comply with the many guidelines for professional conduct (which include safety-specific guidelines) that govern behaviors and decisions. Students must ensure that patients assigned to them receive appropriate attention and care in a timely fashion. All nursing students are bound by the precepts of the Indiana Nurse Practice Act (IC 23-25) and the rules of the Indiana State Board of Nursing (IAC 848). These principles are reinforced in the Ivy Tech Code of Student Rights and Responsibilities, the Nursing Student Handbook, and the National Student Nurse Association Code of Academic and Clinical Conduct. In addition, the Ivy Tech School of Nursing curricula incorporate the Quality and Safety Education for Nurses (QSEN) competencies to prepare future graduates with the knowledge, skills, and attitudes (KSA's) necessary to continuously improve the quality and safety of patient care.

The student must comply with the Code of Student Rights and Responsibilities as established by the College, in addition to providing quality, safe, non-discriminatory, legal (scope of practice) and ethical patient care, while demonstrating a high level of professional conduct. Clinical and/or related health care agency affiliates have the right to prohibit students from participating in clinical experiences based on unsafe patient care and unprofessional behavior, whether intentional or unintentional. Non-compliance with College policies, professional nursing standards, clinical agency/affiliate policies and procedures, professional guidelines and expectations during college-related nursing activities/events and simulation activities, and the Guidelines for Professional Conduct listed below will be reported to the appropriate individuals and subsequent disciplinary action may be taken. Issues of non-compliance may impact the students' ability to progress in the nursing program, lead to failure of a course, and/or result in dismissal from the nursing program.

The Guidelines for Professional Conduct are divided into three main groups, which are outlined below. General actions are listed at the end of each category. Please discuss any questions you may regarding these and any other policies or guidelines with your nursing faculty.

Disclosure of confidential patient information, clinical facilities (including clinical locations), staff and provider information, and any related information and experiences is **STRICTLY PROHIBITED.** Information disclosed through email, any form of social media, verbally, or via texting may be considered a HIPAA violation and carry penalties up to \$1.5 million (<u>https://www.ama.assn.org/search?search=HIPAA</u>). Please refer to the Social Networking Guidelines for more information.

Group I

This Category Addresses Major Compliance Issues and Appropriate Measures for Patient Care in an Educational Setting.

The following points are critical to the successful training and employment of health care professionals and should be followed from the onset of training and referenced as models for behavior to be continued throughout one's career:

1. The student will adhere to state and federal confidentiality laws, including but not limited to Health Insurance Portability and Accountability Act of 1996 (HIPAA) and clinical affiliate confidentiality policies and procedures. The student will maintain confidentiality about all aspects of the clinical experience: this includes confidentiality for all patients, fellow students, clinical affiliate employees, physicians, and operations of the clinical affiliating agency. If a situation arises requiring disclosure of information by law, the student must seek out guidance from the clinical faculty member.

- a) The student will only discuss confidential information in secure and appropriate locations and with those individuals who have a need/right to know.
- b) The student will not remove or photocopy any part of the patient or clinical records.
- c) The student will not use any patient identifiers, as defined by HIPAA, in written assignments.
- d) The student will destroy any notes that were taken to provide care for the patient according to the clinical affiliate policy and will not carry those notes outside of the clinical.
- e) The student is expected to follow guidelines in the School of Nursing Student Handbook with regard to social media, cell phones, email or other electronic media.
- f) The student will not discuss any patient, clinical experience with patients, or clinical site on social media. Postings on social media sites are not considered private nor are they ever truly deleted, regardless of privacy settings.
- g) Students are prohibited from taking photos or videos of patients or their health record on personal electronic devices, even if the patient or hospital staff gives you permission to do so.
- h) The student will not access HIPAA protected information for patients/families not directly related to assigned patient care unless authorized by the clinical faculty, preceptor, or clinical agency staff.
- 2. The student will ensure that any communication of patient information is performed in a timely, accurate and truthful manner. Falsification of any component of the written, electronic, or oral patient record is prohibited.
- 3. The student will exhibit behaviors that respect the dignity and rights of the patient regardless of socioeconomic status, sexual orientation, race, religion, age, disability, marital status, gender, cultural practices or beliefs, or nature of the health problem.
- 4. The student must provide for patient safety at all times, including, but not limited to adherence to Standard Precaution Guidelines, safety rules and regulations, use of safety equipment and following written protocol for all diagnostic procedures and policies in the clinical setting.
- 5. The student will not abandon or neglect patients requiring health care.
- 6. The student will not leave the assigned clinical unit during assigned clinical hours without permission and without providing for safe patient hand-off.
- 7. The student will not perform any technique or procedure, including administration of medication, for which they are not approved and/or are unprepared by their formal Ivy Tech Community College School of Nursing education and experience. In some instances <u>AND with faculty</u> <u>and/or preceptor approval</u>, students may be allowed to perform techniques or procedures with other licensed personnel. All clinical practice policies are subject to campus and/or statewide affiliation agreements.

8. The student will refrain from knowingly withholding action or information that creates unnecessary risk to the patient, self, or others including facility staff, peers, or faculty.

Actions Related to Non-Compliance with Group I Expectations:

Because Group I expectations cannot be compromised, non-compliance is a serious matter. Students are encouraged to address any related questions prior to the start of the term, or on any given day that a question arises, by seeking counsel of faculty.

Actions:

- If non-compliance in **any** of the Group I areas is identified, the student will be required to meet with the faculty member to discuss the non-compliance issue, a written/electronic status report will be prepared, and further disciplinary action may be taken depending on the outcomes of the investigation and in compliance with the clinical evaluation tool.
 - Following a meeting with the nursing faculty, the student will be required to meet with the Program/Department Chair and/or their designee to discuss the case.
 - If after investigating the case/situation, a non-compliance with any Group I offenses is identified and validated the Program/Department Chair and/or designee will review the situation and determine any appropriate action(s) to be taken by the School of Nursing and the College.
 - Pending the outcome(s) and final recommendation(s), the student may be prohibited from engaging in patient care or participating in clinical activities until approved to do so by the Nursing Dean.
- If allowed to continue in the clinical course, the student may be required to complete remediation as prescribed by the Program/Department Chair and/or designee prior to enrolling in any future nursing clinical courses.
- Recommended actions, depending on severity of the infraction, may include:
 - o continued enrollment in the clinical course with no additional requirements;
 - continued enrollment in the clinical course with additional remediation requirements based on final outcomes and recommendations, which may also include an appropriate reduction in the clinical grade as determined by the clinical evaluation tool;
 - \circ administrative withdrawal and failure of the clinical course; or,
 - dismissal from the nursing program based on final recommendations from the Program/Department Chair, Nursing Dean, Associate Vice President for Nursing Education, Vice Chancellor for Academic Affairs, and/or the Vice Chancellor for Student Affairs, and/or the campus Chancellor.
 - In the event a student is dismissed from one nursing program, he/she may not apply for admission to any other nursing program in their home campus or at any other Ivy Tech Community College campus or location for a period determined by the final outcomes and recommendations of college administrators and in compliance with the Nursing Student Handbook.
- Further disciplinary and/or legal action may be recommended according to College policy.
- Students have the right to appeal any final decisions to the Nursing Dean.

Group II

This Category Relates to General Protocol and Guidelines:

- 1. The student is expected to follow program guidelines regarding the attendance policy and notification of intended absence.
- 2. The student <u>must comply</u> with ALL rules, regulations, and policies of the occupational area and/or clinical agency/affiliate.
- 3. The student must refrain from smoking or using other tobacco products (including vapor or ecigarettes) while in uniform, at clinical sites, or during school related events.
- 4. The student will not accept gratuities from patients; this includes both monetary and nonmonetary gifts.

Actions Related to Non-Compliance With Group II Expectations:

The above five items reflect appropriate responses as related to professional protocol and guidelines that are expected while in the student role and once employed in a healthcare field.

Action:

- Any behavior not meeting the expectations listed above will result in a meeting with the nursing faculty member and a written/electronic status report for the first incident which may impact the clinical grade as determined by the clinical evaluation tool.
- The student will be asked to acknowledge receipt of the warning, and should take the initiative to review what is expected and modify behavior accordingly.
- In the event that any subsequent infraction(s) occur(s) involving one of the Group II expectations and/or a previous infraction of a Group I expectation, the student will be required to meet with the faculty member to discuss the non-compliance issue and a second written/electronic status report or other documentation will be prepared.
- Based on the number and severity of the non-compliance actions, the student may be required to meet with the Program/Department Chair and/or designee. If following review of the case by the Nursing Dean and/or designee, additional disciplinary actions are recommended:
 - Program/Department Chair and/or designee will discuss the outcomes of the investigation with the Nursing Dean, Vice Chancellor for Academic Affairs, and/or the Vice Chancellor for Student Affairs regarding action(s) to be taken by the School of Nursing and the College.
 - Pending the outcome(s) and final recommendation(s), the student may be prohibited from engaging in patient care or participating in clinical activities until approved to do so by the Program/Department Chair and/or Nursing Dean.
 - If allowed to continue in the clinical course, the student may be required to complete remediation as prescribed by the Program/Department Chair, Nursing Dean and/or their designee prior to enrolling in any future nursing clinical course.
- Recommended actions, depending on severity of the infraction, may include (but are not limited to):
 - continued enrollment in the clinical course with no additional requirements;
 - continued enrollment in the clinical course with additional remediation requirements based on final outcomes and recommendations, which may also include an appropriate reduction in the clinical grade as determined by the clinical evaluation tool;

- o administrative withdrawal and failure of the clinical course; or,
- dismissal from the nursing program based on recommendations from the Program/Department Chair, Nursing Dean, Associate Vice President for Nursing Education, Vice Chancellor for Academic Affairs, and/or the Vice Chancellor for Student Affairs, and/or the campus Chancellor.
 - In the event a student is dismissed from one nursing program, he/she may not apply for admission to any other nursing program in their home campus or at any other Ivy Tech Community College campus or location for a period determined by the final outcomes and recommendations of college administrators and in compliance with the Nursing Student Handbook.
- Further disciplinary and/or legal action may be recommended according to College policy.
- Students have the right to appeal to the Nursing Dean

Group III

This Category Is Specific To Medication Administration:

Note: Administration of medication without faculty and/or preceptor approval is addressed in Group I and will be subject to the ACTIONS described for that Group.

- 1. A potential medication error that is prevented by the clinical faculty and/or preceptor, designated staff nurse, or the electronic medication administration system, will still be considered a medication error on the part of the student.
- 2. The student will ensure that medications are administered on time and in accordance with patient's plan of care.
- 3. The student will follow correct medication procedures as summarized in the "Six Rights of Medication Administration" listed below:

SIX RIGHTS

Right Patient Right Medication Right Dose Right Time/Date Right Route Right Documentation

- 4. The student will be prepared to verbalize knowledge of medication uses, side effects, adverse reactions, interactions with other patient medications, and the relationship to the patient and one or more diagnosis.
- 5. The student will calculate proper medication dosage or safe dosage in the clinical learning environments.

6. The student will report any medication error to their Ivy Tech clinical faculty member and/or preceptor, and clinical agency staff nurse immediately in order that appropriate action may be taken to care for the involved patient and so that appropriate clinical agency policies are followed.

Actions Related to Non-Compliance With Group III Expectations:

Medications errors are a leading cause of patient injury and must be taken seriously. Consistent with current practice guidelines, the School of Nursing supports the initial stance of conducting a root-cause analysis to help prevent future errors. In the event of an error, the student will be expected to meet with the faculty member to determine strategies to prevent further medication incidents. Repeated errors constitute a failure to demonstrate competence and safety in this important component of patient care and will be subject to actions that will impact the student's status in the program.

Action:

- <u>Every</u> medication error will be documented on a written/electronic student status report. The student is expected to participate as requested in any root-cause analysis to identify reasons for the medication error and strategies to prevent further errors.
- The student will be expected to meet with the faculty and/or preceptor and acknowledge receipt of any feedback provided, review appropriate procedures, address any related questions with the faculty and/or preceptor, and initiate precautionary measures to prevent the error from reoccurring.
- In the event that there are three (3) or more documented student status forms for medicationrelated errors, occurring at any point throughout the student's enrollment in the program, a written/electronic status report will be prepared by the faculty member and the student will be required to meet with the Program/Department Chair and/or designee.
- In cases of medication-related errors in which repeated errors or errors significant enough to endanger patient lives occurs or affect patient safety occur, the student will be required to meet with the Program/Department Chair and/or designee. If following review of the case by the Nursing Dean and/or designee, additional disciplinary actions are recommended:
 - The Nursing Dean and/or designee will discuss the outcomes of the investigation with the Vice Chancellor for Academic Affairs, and/or the Vice Chancellor for Student Affairs regarding action(s) to be taken by the School of Nursing and the College.
 - Pending the outcome(s) and final recommendation(s), the student may be prohibited from engaging in patient care or participating in clinical activities until approved to do so by the Program/Department Chair and/or Nursing Dean.
 - If allowed to continue in the clinical course, the student may be required to complete remediation as prescribed by the Program/Department Chair and/or Nursing Dean and/or their designee prior to enrolling in any future nursing clinical course.
- Recommended actions, depending on severity of the infraction, may include (but are not limited to):
 - o continued enrollment in the clinical course with no additional requirements;
 - continued enrollment in the clinical course with additional remediation requirements based on final outcomes and recommendations, which may also include an appropriate reduction in the clinical grade as determined by the clinical evaluation tool;
 - \circ administrative withdrawal and failure of the clinical course; or,
 - dismissal from the nursing program based on recommendations from the Program/Department Chair, Nursing Dean, Associate Vice President for Nursing

Education, Vice Chancellor for Academic Affairs, and/or the Vice Chancellor for Student Affairs, and/or the campus Chancellor.

- In the event a student is dismissed from one nursing program, he/she may not apply for admission to any other nursing program in their home campus or at any other Ivy Tech Community College campus or location for a period determined by the final outcomes and recommendations of college administrators and in compliance with the Nursing Student Handbook.
- Further disciplinary and/or legal action may be recommended according to College policy.
- Students have the right to appeal any final decisions to the Nursing Dean.

Health Team Code of Conduct

Students are expected to read, understand, and abide by the Health Team Code of Conduct at all times. As a member of this group/team, I agree to work to make the following a part of my daily routine.

- 1. To keep patient and caregiver safety and welfare as the primary concern in all interactions, including:
 - Being vigilant and monitoring for care practices that increase risks of errors.
 - Remembering that no one is perfect and that all humans are vulnerable to making mistakes.
 - Taking responsibility for being "a safety net" when helping co-workers and fellow students, anticipating what they may need, and pitching in to prevent mistakes (e.g., "I think that the glove is contaminated; let me get you a new one." Or "Here's a new needle").
 - Making it a team principle that "If we witness unethical or unsafe practices, it's our responsibility to address it" (first directly with the person, then through policies and procedures if needed).
- 2. To promote empowered partnerships by:
 - Valuing your time and the contribution you make to the team/group.
 - Accepting the diversity in our styles—recognizing that you know yourself best and should be allowed to choose your own approaches.
 - Promising to be honest, and treating others with respect and courtesy.
 - Promoting independence and mutual growth by applying the Platinum Rule (Treat others as *they* want to be treated, not assuming they have the same desires *you* do).
 - Listening openly to new ideas and other perspectives.
 - Attempting to walk a mile in their shoes.
 - Committing to resolving conflict without resorting to using power.
 - Taking responsibility for my own emotional well-being (if I feel bad about something, it's my responsibility to do something about it).
 - Ensuring that we both:
 - Stay focused on our joint purpose and responsibilities for achieving it.
 - Make decisions together as much as possible.
 - Realize that we're accountable for the outcomes (consequences) of our actions.
 - Have the right to say no, so long as it doesn't mean neglecting responsibilities.
- 3. To foster open communication and a positive work environment by:
 - Addressing specific issues and behaviors.
 - Acknowledging/apologizing if I've caused inconvenience or made a mistake.
 - Doing my "homework" before drawing conclusions.
 - Maintaining confidentiality when I'm used as a sounding board.

- Using only one person as my sounding board before I decide to either give feedback or drop the issue.
- Validating any rumors I hear.
- Redirecting co-workers/fellow students who are talking about someone to speak directly to the person.
- Addressing unsafe or unethical behavior directly and according to policies.
- Offering feedback as indicated:
 - Within 72 hours, using "I' statements ("I feel..." rather than "You make me feel...").
 - \circ $\;$ Describing behaviors and giving specific examples.
 - Limiting discussion to the event at hand and not discussing past history and telling you honestly and openly the impact of the behavior.
- 4. To be approachable and open to feedback by:
 - Taking responsibility for my actions and words.
 - Taking time to reflect on what was said, rather than blaming, defending, or rejecting.
 - Asking for clarification of the perceived behaviors.
 - Remembering that there's always a little bit of truth in every criticism.
 - Staying focused on what I can learn from the situation.

Examples of Uncivil Behaviors (Clark, C. M. (2010))	
Rude comments, put-downs, slurs, and rumors (in person and in cyberspace)	
Cell phone, texting, and computer misuse	
Interruptions and side conversations	
Late arrivals and leaving early	
Sleeping in class/clinical	
Aggressive, intimidating, and bullying behaviors	
Anger or excuses for poor behavior	
Cheating and other forms of academic dishonesty	
Displaying a sense of entitlement	
Blaming others for shortcomings	
Shunning or marginalizing others	

(Alfaro-LeFever, R., 2013)

Academic Honesty Statement

The College is committed to academic integrity in all its practices. The faculty value intellectual integrity and a high standard of academic conduct. Activities that violate academic integrity undermine the quality and diminish the value of educational achievement.

Cheating on papers, tests or other academic works is a violation of College rules. No student shall engage in behavior that, in the judgment of the instructor of the class, may be construed as cheating. This may include, but is not limited to, plagiarism or other forms of academic dishonesty such as the acquisition without permission of tests or other academic materials and/or distribution of these materials

and other academic work. This includes students who aid and abet as well as those who attempt such behavior.

Grading Practices

Students are required to pass all nursing and required general education course with a grade of "C" or higher. **No grades (including final course grades) will be rounded.** The nursing program grading scale is as follows:

92.00-100	А
83.00-91.99	В
75.00-82.99	С
70.00-74.99	D
0.00-69.99	F

Evaluation of Student Learning

Nursing ATI Assessment Policy

Ivy Tech School of Nursing Programs utilize the Assessment Technologies Institute, Inc. (ATI) Comprehensive Assessment and Review Program for nursing students. This product was designed to increase student pass rates on the nursing licensing exam and lower program attrition. Used as a comprehensive program, the tools can help students prepare more efficiently, as well as increase confidence and familiarity with content.

All students are required to purchase ATI's Basic Package. Students will automatically be assessed the fee for the Basic Package upon admission to the nursing program. Students should not purchase used Basic Package materials, as these materials do not include access to required program assessments.

The ATI content assessments are comprehensive knowledge-based assessments that are administered each semester to the students enrolled in the nursing programs. The purpose of these assessments is to provide the students with an understanding of their knowledge strengths and weaknesses in relation to particular content areas within the curriculum. Students are expected to fully engage in the resources made available by ATI including review modules, dynamic quizzing, assessments, and resources to support programmatic and NCLEX success.

Nurse Logic Assignments

- Nurse Logic is a requirement for the nursing programs. Students must complete individual modules and corresponding tests. Evidence of module and test completion will be provided to instructors.
- Students in NRSG 100 and NRSG 123/125 must log on and complete the following modules and beginning student tests:
 - Knowledge and Clinical Judgment
 - Nursing Concepts
 - Priority Setting Frameworks
 - Testing and Remediation

- Students in NRSG 128 and NRSG 208 must log on and complete the following modules and advanced student tests:
 - Knowledge and Clinical judgment
 - Nursing Concepts
 - Priority Setting Frameworks
 - Testing and Remediation

Proctored Assessment Requirements and Scoring

Preparation and Scoring

- Students are required to take proctored assessments as outlined in this document, which includes all students repeating a course. Each required ATI proctored assessment will be weighted as 5% of the final course grade. Courses having multiple ATI assessments (NRSG 112, NRSG 116, NRSG 123, NRSG 125, and NRSG 206) will have a total of 10% of the course grade reflected from ATI assessments.
- Proctored assessments will be administered in NRSG 102 Medical Surgical Nursing I and NRSG 106 Pharmacology, however no points associated with the proctored assessment will be calculated into the final grade.
- Proctored assessments are recommended to be administered after at least 60% of the course content has been covered.
- Students will be required to complete practice assessment version A and remediate their results as outlined in the course syllabus prior to completing the proctored assessment. In addition, potential assignments to be completed prior to completing the proctored assessment may include but are not limited to the following:
 - Completion of Learning System quiz and final quiz relevant to content areas in proctored assessment
 - Completion of Focused Review for practice assessment A
 - Completion of practice assessment version B
 - Completion of Focused Review for practice assessment B
 - Completion of questions in Dynamic Quizzing relevant to content areas in proctored assessment
 - Completion of Active Learning Templates relevant to student's individualized Topics to Review of practice assessment A/B
- A student who does not complete the practice assessment version A, remediation, and/or other preparation assignments per the course syllabus will be permitted to take the proctored assessment but will receive a zero for the ATI proctored assessment portion of the course grade. For proctored assessments in NRSG 102 Medical Surgical I Nursing and NRSG 106 Pharmacology in Nursing, please refer to the course syllabus.
- Student performance on each proctored assessment will be weighted in the final course grade as follows:
 - Level 3: 5%
 - Level 2: 3%
 - Level 1: 1%
 - Below level 1: 0%

Mandatory Remediation

• Any student whose proctored assessment proficiency level is below Level 3 will be assigned to complete remediation.

- Remediation expectations will be defined in the course syllabus. Potential remediation assignments after completion of a proctored assessment may include but are not limited to the following:
 - Completion of Focused Review of proctored assessment
 - Completion of questions in Dynamic Quizzing relevant to student's individualized Topics to Review
 - Completion of Active Learning Templates relevant to the student's individualized Topics to Review
 - Completion of Proctored Assessment Retake 1
- Students who earn a Level 2 and complete remediation by the date listed in the course syllabus will earn 2% toward the final course grade.
- Students who earn Level 1 or Below Level 1 and complete remediation by the date listed in the course syllabus will earn 2% toward the final course grade.
- For proctored assessments administered in NRSG 102 Medical Surgical Nursing I and NRSG 106 Pharmacology in Nursing, the remediation plan and scoring for remediation is determined by the campus and will be outlined in the course syllabus.
- Students who complete remediation after the date listed in the course syllabus will **NOT** be eligible for remediation points.
- Student performance on each proctored assessment **AND** completion of remediation will be reflected in the final course grade as follows:
 - Level 3: 5%
 - Level 2: 3% + 2% = 5%
 - Level 1: 1% + 2% = 3%
 - Below level 1: 0% + 2% = 2%

ATI Live Review Policy

Students enrolled in NRSG 128 Practice Issues for Practical Nursing or NRSG 208 Practice Issues for the Associate Degree Nurse will complete the ATI Live Review. Students who attend all days of the ATI Live Review are offered guaranteed support from ATI. A student who does not pass NCLEX on the first attempt after attending an ATI Live Review, is eligible for enrollment in ATI Virtual Review (VATI) at no cost. Failure to attend the ATI Live Review in its entirety voids the eligibility for no-cost VATI enrollment. (Exception: cohorts of less than 10 students may be directed to take the ATI Virtual Review).

ATI Comprehensive Predictor

- Students enrolled in NRSG 128 Practice Issues for Practical Nursing or NRSG 208 Practice Issues for the Associate Degree Nurse will prepare for and complete the Comprehensive Predictor proctored assessment; if performance is below expectations as defined in the course syllabus, students will be assigned to complete remediation.
- The Comprehensive Predictor is an assessment of a student's mastery of nursing content and readiness to take the NCLEX. Upon completion, the student will have access to a score report that includes their adjusted individual total score, predicted probability of passing NCLEX on the first attempt, and topics to review per NCLEX Client Need categories.
- The course instructor will define assignments to be completed before the proctored assessment, remediation expectations, and the impact of performance on the course grade in the syllabus.

- Potential assignments to be completed before the Comprehensive Predictor Proctored Assessment may include but are not limited to the following:
 - Completion of the Learning System Comprehensive Final
 - Completion of practice assessment A
 - Completion of the Focused Review for practice assessment A
 - Completion of practice assessment B
 - Completion of the Focused Review for practice assessment B
 - Completion of PN Management / RN Leadership practice assessments and/or proctored assessment if not previously completed
- Potential remediation assignments after the Comprehensive Predictor Proctored Assessment may include but are not limited to the following:
 - Completion of the Focused Review for the proctored assessment
 - Completion of questions in Dynamic Quizzing relevant to the student's individualized Topics to Review
 - Completion of questions in Board Vitals relevant to the student's individualized Topics to Review
 - Completion of Active Learning Templates relevant to the student's individualized Topics to Review
 - Completion of Proctored Assessment Comprehensive Predictor Retake 1
 - Development of an individualized NCLEX preparation plan

ATI Assessment Plan

The Nursing ATI assessment plan is as follows:

Practical Nursing

ATI Assessment	Administered During
PN Fundamentals	NRSG 102: Medical Surgical Nursing I
PN Pharmacology	NRSG 106: Pharmacology for Nursing
PN Maternal Newborn	NRSG 112: Maternal Child Nursing
PN Nursing Care of Children	NRSG 112: Maternal Child Nursing
PN Adult Medical-Surgical	NRSG 116: Geriatric/Complex MS Nursing III for the Practical Nurse
PN Mental Health	NRSG 116: Geriatric/Complex MS Nursing III for the Practical Nurse
PN Comprehensive Predictor	NRSG 128: Practice Issues for Practical Nursing

The following non-proctored assessments are recommended as course assignments:

PN Management NRSG 128: Practice Issues for Practical Nursing

Traditional ASN

ATI Assessment	Administered During
RN Fundamentals	NRSG 102: Medical Surgical Nursing I
RN Pharmacology	NRSG 106: Pharmacology for Nursing

RN Mental Health	NRSG 126: Mental Health Nursing
RN Medical-Surgical	NRSG 200: Complex Medical Surgical Nursing for the ASN
RN Maternal Newborn	NRSG 206: Nursing Care Childbearing & Childrearing Families
RN Nursing Care of Children	NRSG 206: Nursing Care Childbearing & Childrearing Families
RN Comprehensive Predictor	NRSG 208: Practice Issues for Associate Degree Nursing

The following non-proctored assessments are recommended as course assignments:

RN Nutrition*	NRSG 110: Medical Surgical Nursing II
RN Community Health*	NRSG 100: Fundamentals of Nursing
RN Leadership	NRSG 208: Practice Issues for Associate Degree Nursing

*Assessments are available for ASN students only, may be administered in a different course if PN & ASN students are cohorted together in NRSG 100 Fundamentals of Nursing and/or NRSG 110 Medical Surgical Nursing II.

LPN to ASN Transition

ATI Assessment	Administered During
RN Pharmacology	NRSG 125: LPN Transition to ASN Lab
RN Fundamentals	NRSG 125: LPN Transition to ASN Lab
RN Mental Health	NRSG 126: Mental Health Nursing
RN Medical-Surgical	NRSG 200: Complex Medical Surgical Nursing for the ASN
RN Maternal Newborn	NRSG 206: Nursing Care Childbearing & Childrearing Families
RN Nursing Care of Children	NRSG 206: Nursing Care Childbearing & Childrearing Families
RN Comprehensive Predictor	NRSG 208: Practice Issues for Associate Degree Nursing

The following assessments are recommended as course assignments:

RN Community Health	*NRSG 125: LPN Transition to ASN Lab
RN Nutrition	NRSG 125: LPN Transition to ASN Lab
RN Leadership	NRSG 208: Practice Issues for Associate Degree Nursing

Paramedic to ASN Transition, Medical Assistant to ASN Transition & Military Medic to ASN Transition

ATI Assessment	Administered During
RN Pharmacology	NRSG 106: Pharmacology for Nursing
RN Fundamentals	NRSG 123: Introduction to ASN Transition
RN Mental Health	NRSG 126: Mental Health Nursing
RN Medical-Surgical	NRSG 200: Complex Medical Surgical Nursing for the ASN

RN Maternal Newborn	NRSG 206: Nursing Care Childbearing & Childrearing Families
RN Nursing Care of Children	NRSG 206: Nursing Care Childbearing & Childrearing Families
RN Comprehensive Predictor	NRSG 208: Practice Issues for Associate Degree Nursing

The following non-proctored assessments are recommended as course assignments:

RN Leadership	NRSG 208: Practice Issues for Associate Degree Nursing
RN Community Health	NRSG 123: Paramedic to ASN Transition Lab/Clinical
RN Nutrition	NRSG 123: Paramedic to ASN Transition Lab/Clinical

Dosage Calculation Policy

Calculating medication dosages and intravenous rates accurately are necessary competencies to ensure patient safety and are required skills in the Ivy Tech Community College (Ivy Tech) Practical Nursing and Associate of Science in Nursing Programs.

- Dosage calculations will be incorporated into each exam and integrated in lab and clinical courses.
 - Resources include addition of ATI modules, templates, and other items related to pharmacology and dosage calculations.
- Students should be demonstrated the various methods of dosage calculations; students may choose their preferred method (i.e. ratio/proportion, dimensional analysis, formulas, etc.).

Dosage Calculation Test Items will include:

- Metric and household measuring systems and other systems as necessary
- Decimals and rounding
- Equivalents/conversions among the measuring systems
- How to read drug labels
- Dosage calculations based on body weight (mg/kg)
- Reconstitution of powdered medications
- IV rates and times
- IV drug titration calculations
- Story problems
- Intake and output (I & O) simple (basic) to complex problems
- Medication bolus calculations
- Loading vs. maintenance dose

Course Examinations

- All nursing course examinations will contain dosage calculation problems.
- Dosage Calculation rules may be noted on 1st semester exams only as determined by course faculty.
- Students are allowed to use non-programmable calculators for the dosage calculations test items.
- Question type: Correct answers will be consistent with actual dosage recommendations for the specific drug.

- Labels: Questions may be accompanied by a drug label.
- Dosage Calculations examination content will be appropriate to the semester
- Students will be responsible for each previous semester content.
 - First Semester Questions:
 - Basic conversions
 - Intravenous rate calculations
 - Simple I & O catheters, tubes and drains
 - Reconstitution
 - Reading labels (basic)
 - Solving for one unknown

• Second Semester Questions:

- Complex I&O multiple IV fluids
- Solving for more than one unknown
- Dosage based on body weight (i.e. mg/kg)
- Reading labels (more complex, discriminating between components included on the label)
- Dilutions

• Third/Fourth Semester Questions:

- Bolus problems
- Complex conversions (i.e. mcg/kg/min, Units/kg/hour)
- Titrations
- Loading vs. Maintenance doses

Dosage Calculations Instructions

Although practices at facilities vary, for the purpose of this exam the following rules will apply:

- Rounding:
 - For adult patients the answer will be rounded to the nearest tenth. For testing purposes, assume unless stated otherwise the patient/client/resident is an adult. (NOTE: this is consistent with NCLEX Test Plan).
 - For pediatric patients the answer will be rounded to the nearest hundredth.
 - Do NOT do any rounding until the end of the problem.
- IV calculations: (rates: mL/h and gtt/min)
 - Although some IV pumps do allow calibration to the tenth or hundredth, for the purpose of exams, IV rate calculations will be rounded to nearest whole number.
- Equivalents:
 - Knowledge of equivalents is needed for calculation.
- Dosage calculation safety considerations:
 - To promote safety, a zero must be placed to the left of the decimal point in answers that are less than one. No zero is allowed to the right of the decimal point in answers that are whole numbers. Responses that do not follow these safety consideration will be marked incorrect.
 - Examples: .5 mg must be answered as 0.5 mg.

5.0 mg must be answered as 5 mg.

• Labeling:

• All answers must be labeled correctly. No label or an incorrect label makes the answer incorrect. Computerized testing may provide label.

U.S. Immigration and Nationality Act

The United States Immigration and Nationality Act identifies that all candidates applying to take the NCLEX exam are required to be a U.S. citizen or be identified as a "Qualified Alien." The U.S. Immigration and Nationality Act is found in the Federal Regulation 8 of the U.S.C.; Section 1641. In response to this federal legislation, Senate Bill SB419 became law in 2018 and provides for potential licensing of DACA and F1 in the state of Indiana. Students should seek their own legal counsel for concerns regarding these matters.

U.S Social Security Number Requirements by ISBN

All candidates taking the NCLEX exam are required to have a U.S. social security number per Indiana Code. This is a mandatory of the ISBN. Applications to test cannot be processed without it. Per the Indiana Code:

NCLEX-RN Candidates:

Notice - In compliance with Indiana Code 4-1-6, this agency is notifying you that you must provide the requested information or your application will not be processed. You have the right to challenge, correct, or explain information maintained by this agency. The information you provide will become public record. Your examination scores and grade transcripts are confidential except in circumstances where their release is required by law, in which case you will be notified. Your social security number is being requested by this state agency in accordance with Indiana Code 4-1-8-1. Disclosure is mandatory, and this record cannot be processed without it.

NCLEX-PN Candidates:

Notice - In compliance with Indiana Code 4-1-6, this agency is notifying you that you must provide the requested information or your application will not be processed. You have the right to challenge, correct, or explain information maintained by this agency. The information you provide will become public record. Your examination scores and grade transcripts are confidential except in circumstances where their release is required by law, in which case you will be notified. Your social security number is being requested by this state agency in accordance with Indiana Code 4-1-8-1. Disclosure is mandatory, and this record cannot be processed without it.

Indiana State Board of Nursing Licensure Eligibility

Successful completion of the nursing program, as described in the Admission, Progression, and Graduation policy, provides eligibility for a student to apply to a state board of nursing to take the licensure examination. The Indiana State Board of Nursing (ISBN) application for licensure includes questions about criminal history, substance abuse problems, malpractice judgments, and disciplinary action on previous licenses and certifications.

Students are to review the questions asked by the Indiana State Board of Nursing (ISBN) in the application to take the examination. Similar questions are found on other state board of nursing applications.

Students please note that ISBN information and questions on the licensing application are subject to change without notice.

Student Requirements Associated with Clinical Affiliation Agreements

Student clinical experiences are arranged by program faculty and affiliation agreements obtained with clinical affiliating agencies. These agreements outline the responsibilities and privileges of both parties. In an off-campus setting, it is the policy of the College that faculty and students shall conform to all policies of the affiliating agency, including drug screening, criminal background checks, physical examination, immunization records, tuberculosis screening, and certification in basic life support.

COVID-19 Testing

Some clinical affiliates require COVID-19 testing. The college does not provide COVID-19 testing. If testing is required by a clinical affiliate, the testing is at the expense of the student.

Criminal Background Checks – Fingerprinting

CastleBranch conducts Indiana Statewide Criminal searches using name and date of birth identifiers through the Indiana State Police Limited Criminal History check system. Some searches result in a response that the applicant must complete a fingerprint submission. This occurs when there are multiple individuals that have the same identifying information and the State Police are unable to determine which records match the individual in question. In order to ensure accuracy, the State Police will respond to CastleBranch that the applicant must complete a fingerprint submission in order to correctly identify the applicant and provide a response. When fingerprints are required by the State Police, CastleBranch will send you an alert via the online order system.

Drug Screening – CBD oil

Drug screen results will not be overturned based on claims of use of CBD containing products.

Drug Screening – Non-negative results

Non-negative results (includes positive, dilute, dilute positive, and dilute negative specimens) will be reported to the affiliating clinical sites per affiliation agreements. Sites may choose to deny clinical placement. Repeat testing is at the expense of the student.

Criminal Background Checks and Drug Screening

Students are responsible for reviewing the <u>Criminal Background Checks and Drug Screening policy</u> (ASOM 4.14). Requiring criminal background checks and drug screenings ensures students meet the same standards as health care facility employees. This will also provide consistency for Ivy Tech School of Health Sciences and School of Nursing programs. Health care facilities are obligated to document that any individual authorized to provide such care does not have a criminal history of mistreatment, neglect, violence, defrauding the public, or otherwise taking advantage of another person and has no record of

illegal use of pharmaceuticals or use of any illegal substances.

Reasonable Suspicion Drug and Alcohol Policy and Testing Guidelines

Students are responsible for reviewing the <u>Reasonable Suspicion Drug and Alcohol Policy and Testing</u> <u>Guidelines (ASOM 4.14.1)</u>. The purposes of the School of Nursing Drug Screen Policy are to comply with regulations of area health care agencies, to provide optimal care to patients, and to maintain the policies set forth by the ASOM 4.14, and Ivy Tech's Code of Students Rights and Responsibilities.

Bloodborne and Airborne Pathogens Exposure Protocol

What Are Bloodborne Pathogens?

Bloodborne pathogens are infectious microorganisms in human blood that can cause disease. These pathogens include, but are not limited to, hepatitis B (HBV), hepatitis C (HCV) and human immunodeficiency virus (HIV). Exposures may occur through needle sticks or cuts from other sharp instruments contaminated with an infected patient's blood or through contact of the eye, nose, mouth, or skin with a patient's blood.

What to Do When a Bloodborne Pathogen Exposure Occurs:

If you experience a contaminated needle stick or sharps cut, or are exposed to the blood or other body fluid of a patient during the course of your work, immediately follow these steps:

- Wash needle sticks and cuts with soap and water
- Flush splashes to the nose, mouth, or skin with water
- Irrigate eyes with clean water, saline, or sterile irrigates
- Report the incident to your Ivy Tech instructor and clinical supervisor
- Immediately seek medical evaluation and treatment by a medical professional. Do not wait.
- Source testing of blood to determine infectious disease status is preferred whenever possible where consent has been obtained. When an exposure occurs at a clinical facility, you should follow that facility's policy as they will handle notice and consent with the source. When an exposure occurs at an Ivy Tech facility, the instructor should advise the source following an incident and ask if the source will consent to testing at a medical provider of his or her choosing.
- Review these suggested resources:
 - Exposure to Blood: What Healthcare Personnel Need to Know (CDC): <u>http://www.cdc.gov/HAI/pdfs/bbp/Exp_to_Blood.pdf</u>
 - Emergency Needle Stick Information (CDC): <u>http://www.cdc.gov/niosh/topics/bbp/emergnedl.html</u>
 - Post-Exposure Prophylaxis (PEP) Resources: <u>http://nccc.ucsf.edu/clinical-resources/pep-resources/pep-quick-guide/</u>

For clean needle/sharp sticks, wash the affected area with soap and water. You do not need to seek medical care unless there is a visible injury which requires attention. Report the incident to your Ivy Tech instructor and clinical supervisor.

Where to Seek Treatment:

- You may seek treatment at the clinical site (if equipped and willing), an urgent care facility, emergency room, or physician office for assessment, diagnosis, and treatment. It remains your responsibility to obtain the initial appointment and any follow-ups ordered with a health care provider of your choice. If an incident occurs in an Ivy Tech classroom, lab or facility, an instructor cannot provide evaluation, diagnostic test or treatment beyond first aid and emergency assistance.
- Time of day and facility capability may impact where you seek treatment. The key is to know your options before an accident, and then, obtain an evaluation and treatment as soon as possible from a health care provider of your choosing.
- Report the incident to your Ivy Tech instructor and submit a *<u>Student Accident Report</u>* promptly, but no later than 24 hours.

What Happens Next?

A health care provider will provide an evaluation, diagnostic testing (if necessary), and treatment (if necessary). Diagnostic testing may include testing the source of the exposure, with his or her consent, and baseline testing of the exposed person. Testing for HIV, HBV, and HCV is typically included, along with other blood tests or diagnostic examinations the health care provider recommends. If post-exposure prophylaxis (PEP) is indicated, efficacy is time sensitive. The first dose should be given as soon as possible. Optimal time to start PEP is within hours of exposure, rather than days¹.

Will I need follow-up testing? This direction will come from the health care provider. Follow-up will depend upon the testing outcome of the source person. It is important for your health that you understand and comply with the provider's follow-up testing and recommendations.

Additional resources:

- 1. *How to Protect Yourself From Needle Stick Injuries (CDC):* http://www.cdc.gov/niosh/docs/2000-135/pdfs/2000-135.pdf
- 2. National Institute for Occupational Safety and Health: http://www.cdc.gov/niosh/docs/2007-157/default.html
- 3. General Guidance on OSHA's Bloodborne Pathogens Standard (OSHA): <u>https://www.osha.gov/SLTC/bloodbornepathogens/gen_guidance.html</u>

What Are Airborne Pathogens?

Airborne Pathogens are infectious microorganisms which can transmitted through air and could cause disease. The discharged microbes may remain suspended in the air on dust particles, respiratory and water droplets.

Airborne pathogens are spread through the air from one person to another. The microorganisms are put into the air when a person with disease of the lungs or throat coughs, sneezes, speaks, or sings. People nearby may breathe in these microorganisms and become infected.

 $[\]label{eq:linear} \ ^1 \ Clinician \ Consultation \ Center \ - \ \underline{http://nccc.ucsf.edu/clinical-resources/pep-resources/pep-quick-guide/} \ \\$

What to Do When an Airborne Pathogens Exposure Occurs:

If you think you have been exposed to an airborne pathogen (i.e. tuberculosis, COVID-19, influenza) without appropriate Personal Protective Equipment (PPE), you should immediately contact your Ivy Tech instructor and clinical supervisor and seek testing at an urgent care clinic, emergency room, or physician office. Be prepared to tell the doctor or nurse when you were exposed to the airborne pathogen, what type of exposure you think occurred (contaminated air with or without respiratory tract droplets, mucus, or blood), and if the source patient of the contamination is being tested for airborne pathogens.

Additional resources:

- 1. TB Elimination *Infection Control in Health-Care Settings*: http://www.cdc.gov/tb/publications/factsheets/prevention/ichcs.pdf
- 2. CDC Division of TB: <u>http://www.cdc.gov/tb</u>
- Indiana TB Control Office: <u>Indiana Department of Health</u> 2 North Meridian Street, 6th Floor Indianapolis, IN 46204 Tel: 317-233-7545 Fax: 317-233-7747
- 4. National Institute for Occupational Safety and Health: <u>http://www.cdc.gov/niosh/topics/tb/</u>
- 5. OHSA: http://www.osha.gov/SLTC/tuberculosis/index.html
- 6. Respiratory Protection in Health-Care Settings (CDC) Fact Sheet: http://www.cdc.gov/tb/publications/factsheets/prevention/rphcs.htm

Universal Precautions

According to the Universal Precautions Rule 410 IAC 1-4-7.1: "Covered individuals, including health care workers, whose professional, employment, training, or volunteer activities or duties are performed at or on behalf of a facility, must complete the training programs which the facility is required to have employees attend under the Indiana occupational safety and health administration's blood borne pathogens standards (as found in 29 CFR 1910.1030). Approved programs under this rule shall be as follows: (A) A blood borne pathogen training session provided by a facility or employer under the Indiana occupational safety and health administration's blood borne pathogens standards (as found in 29 CFR 1910.1030). This training must include instruction in the "Universal Precautions" procedures adopted by the Indiana State Department of Health. Because nursing students may have direct contact with blood or other body fluids, the Nursing Program is required to provide annual training in Universal Precautions to comply with agency affiliation agreements.

Caring for patients with communicable diseases and opportunistic parasites increases the possibility of student susceptibility for acquiring these infections/infestations. All students who are enrolled in clinical

or laboratory courses accept responsibility for consistent and correct use of Universal Standard Precautions at all times.

Essential Functions of Nursing Students

Qualified applicants are expected to meet all admission criteria and matriculating students are expected to meet all progression criteria, as well as the items and functions on the School of Nursing Vaccination and Physical Exam Form in order to participate in lab, simulation, and clinical activities. A completed copy of the School of Nursing Vaccination and Physical Exam Form, signed by the student and health care provider, is required prior to engaging in clinical, lab, and simulation activities. Annual Influenza and COVID-19 vaccinations among other immunizations are required of nursing students. Failure to comply with the vaccination policy may result in inability to continue in and complete the nursing program (See ASOM 4.15). In addition, students must be capable of undertaking the full list of Essentials Functions outlined below. Students with documented need for accommodations are to meet with the campus Disabilities Support Services Representative. See <u>ASOM 5.3: Accommodations for Admitted Students</u>

In addition to the Essential Functions, students are expected to be in compliance with clinical agency requirements at all times (See ASOM 4.14 and 4.15) and provide proof of the following items which may include, but are not limited to:

- o annual criminal background and sex offender registry checks
- o annual drug screens
- o annual flu shots
- up-to-date immunizations or titers (must include titer values with reference ranges) including Hepatitis B series, MMR, Varicella, Tdap, Diphtheria, Pertussis; (Tetanus must be updated every 10 years); COVID-19 (titers not accepted for COVID-19)
- annual TB skin testing or other documentation for positive tests per CDC guidelines (http://www.cdc.gov/tb/publications/factsheets/default.htm)
- documentation of current Basic Life Support (BLS) for Healthcare Providers certification (accept only American Heart Association (HeartSaver) or American Red Cross Provider with hands-on skill assessment)
- Proof of ongoing active, unencumbered Indiana licenses for LPN to ASN and Paramedic to ASN students

Functional Ability/Category	Standard	Representative Activity/Attribute				
Motor Abilities	• Physical abilities and mobility sufficient to execute gross motor skills, physical	• Mobility sufficient to carry out patient care procedures such as assisting with ambulation of patients, administering CPR, assisting with turning and lifting patients, providing				

Essential Functions

	endurance, and strength, to provide patient care.	 care in confined spaces, such as treatment room or operating suite. Move within confined spaces, sit and maintain balance, reach above shoulders (e.g., IV poles), and reach below waist. Twist, bend, stoop/squat, move quickly (e.g. response to an emergency), climb (e.g., ladders/stools/stairs), and walk. Push and pull 25 pounds (e.g., position patients), support 25 pounds (e.g., ambulate patient), lift 25 pounds (e.g., pick up a child, transfer a patient), move light object weighing up to 10 pounds, move heavy objects, defend self against combative patient, carry equipment/supplies, use upper body strength (e.g., perform CPR, restrain a patient), and squeeze with hands (e.g., operate fire extinguisher).
Manual Dexterity	• Demonstrate fine motor skills sufficient for providing safe nursing care.	• Pick up objects with hands, grasp small objects with hands, write with pen or pencil, key/type using computer, pinch/pick or otherwise work with fingers (e.g., manipulate syringe), twist or turn knobs or objects using hands, squeeze with finger(s).
Perceptual/ Sensory Ability	• Sensory/perceptual ability to monitor and assess patients.	 Sensory abilities sufficient to hear alarms, auscultate sounds, and hear cries for help, etc. Visual acuity to read calibrations on 1 cc syringe, assess color (e.g., cyanosis, pallor, identify color of body fluids, etc.). Tactile ability to palpate pulses, feel skin temperature, palpation veins, etc. Olfactory ability to detect smoke or noxious odors
Behavioral/ Interpersonal/ Emotional	 Ability to relate to colleagues, staff and patients with honesty, civility, integrity and nondiscrimination. Capacity for development of mature, sensitive and effective therapeutic relationships. Interpersonal abilities sufficient for interaction with individuals, 	 Establishes rapport with patients and colleagues. Works with teams and workgroups. Demonstrates emotional skills sufficient to remain calm in an emergency situation. Demonstrates behavioral skills sufficient to the exercise of good judgment and prompt completion of all responsibilities attendant to the diagnosis and care of patients. Adapts rapidly to environmental changes and multiple task demands. Maintains behavioral decorum in stressful situations.

	 families and groups from various social, emotional, cultural and intellectual backgrounds. Ability to work constructively in stressful and changing environments. Modify behavior in response to constructive criticism. Capacity to demonstrate ethical behavior, including adherence to the professional nursing <i>Code of Ethics for</i> <i>Nurses</i> as identified by the American Nurses Association (ANA). 	 Establishes therapeutic boundaries, provides patient with emotional support, adapts to changing environment/stress, deals with the unexpected, focuses attention on task, controls own emotions, performs multiple responsibilities concurrently, responds appropriately. Represents the nursing profession in manner, dress, and behavior.
Safe environment for patients, families and co-workers	 Ability to accurately identify patients. Ability to effectively communicate with other caregivers. Ability to administer medications safely and accurately. Ability to operate equipment safely in the clinical area. Ability to recognize and minimize hazards that could increase healthcare associated infections. Ability to recognize and minimize accident hazards in the clinical setting including hazards that contribute to patient, family and co-worker falls. 	 Prioritizes tasks to ensure patient safety and standard of care. Maintains adequate concentration and attention in patient care settings. Seeks assistance when clinical situation requires a higher level or expertise/experience. Responds to monitor alarms, emergency signals, call lights from patients, and orders in a rapid and effective manner. Negotiates interpersonal conflict, respects differences in patients, and establishes rapport with co-workers
Communication	• Ability to communicate in English with accuracy, clarity and efficiency with patients, their families and other	• Gives verbal directions to or follows verbal directions from other members of the healthcare team and participates in health care team discussions of patient care.

	 members of the health care team (including spoken and nonverbal communication, such as interpretation of facial expressions, affect and body language). Required communication abilities, including speech, hearing, reading, writing, language skills and computer literacy. Communicate professionally and civilly to the healthcare team including peers, instructors, and preceptors. 	 Elicits and records information about health history, current health state and responses to treatment from patients or family members. Conveys information to patients and others as necessary to teach, direct and counsel individuals in an accurate, effective and timely manner. Establishes and maintain effective working relations with patients and co-workers. Recognizes and reports critical patient information to other caregivers. Teaches (e.g., patient/family about health care), explains procedures, gives oral reports (e.g., reports on patient's condition to others), interacts with others (e.g., health care workers), speaks on the telephone, influences people, and directs activities of others. Conveys information through writing (e.g., nursing documentation).
Cognitive/ Conceptual/ Quantitative Abilities	 Ability to read and understand written documents in English and solve problems involving measurement, calculation, reasoning, analysis and synthesis. Ability to gather data, to develop a plan of action, establish priorities, monitor, and evaluate treatment plans and modalities. Ability to comprehend three-dimensional and spatial relationships. Ability to react effectively in an emergency situation. Demonstrate critical thinking. Analytical thinking. 	 Calculates appropriate medication dosage given specific patient parameters. Analyzes and synthesizes data and develops an appropriate plan of care. Collects data, prioritizes needs and anticipates reactions. Comprehends spatial relationships adequate to properly administer injections, starts intravenous lines or assesses wounds of varying depths. Recognizes an emergency situation and responds effectively to safeguard the patient and other caregivers. Transfers knowledge from one situation to another. Accurately processes information on medication labels, and physicians' orders, safely monitors equipment calibrations, printed documents, flow sheets, graphic sheets, medication administration records, other medical records for patient safety and understands current policies and procedures. Identifies cause-effect relationships, plans/controls activities for others, synthesizes knowledge from one situation to another, processes information, evaluates

		 outcomes, problem solves, prioritizes tasks, uses long term memory, uses short term memory Reads and understands columns of writing, reads digital displays, reads graphic printouts, calibrates equipment, converts numbers to and/or from metric system, reads graphs, tells time, measures time, counts rates, uses measuring tools, reads measurement marks, adds, subtracts, multiplies, divides whole numbers, computes fractions, uses a calculator, writes number in records.
Punctuality/ work habits	 Ability to adhere to Ivy Tech policies, procedures and requirements as described in the <i>School</i> of Nursing Student Handbook, and course syllabus. Ability to complete classroom, lab, and clinical assignments and submit assignments at the required time. Ability to adhere to classroom and clinical schedules. 	 Attends class and clinical assignments punctually. Reads, understands and adheres to all policies related to classroom, lab, and clinical experiences. Contacts the instructor in advance of any absence or late arrival. Understands and completes classroom, lab, and clinical assignments by due date and time.

Social Networking, Cell Phone and Class Recording Guidelines

Social Networking Guidelines:

Social media are powerful communication tools that can have a significant impact on the reputations of those who use them. This includes not only individuals but the organizations they represent. You must be mindful that anything you post on a social media site may be seen by anyone. Therefore, inappropriate postings about other students, faculty, college policies, action or decisions *could be the basis for disciplinary action including termination from the program*. Furthermore, the discussion of patient information through any of these venues is a <u>violation</u> of patient confidentiality and HIPAA. You have rights afforded by state and federal law, but be aware that *not everything* you say or post online is protected. False, defamatory, harassing or intimidating postings are *not protected free speech*. In addition, information you post to any social networking site may be used against you by the Indiana State Board of Nursing, the Attorney General's office, or any court of law if issues arise.

The College recognizes many students chose to participate on social networking sites. Students are reminded to use caution when posting on sites. Future employers and supervisors may have access to these internet pages, comments and photographs which may be perceived as derogatory thus impacting

employment opportunities. Students are reminded **NOT** to post photographs from clinical and laboratory settings as this is considered a breach of confidentiality. Comments that may be construed as negative/derogatory concerning the College and/or clinical site experiences, operations or patients may negatively impact student status and any reference to these is strictly prohibited.

Cell Phone and Class Recording Guidelines:

Students may choose to record lectures IF prior permission is obtained from the course instructor. Recorded conversations may lack the clarity of the "live" event and information may not have the same context and portions of the conversations may not be captured on the tape due to technical difficulties. Students are reminded that recorded lectures are a tool best used in conjunction with other study and preparations methods. Recording of lectures is intended for personal use only. Students may NOT record lecture for electronic distribution/posting. Any violations may lead to disciplinary action.

• Students may only use cell phones or other electronic devices **IF their instructor has provided prior approval.**

Additional Guidelines and Expectations:

- Students shall not use online social networking to harass, threaten or discriminate against other students, faculty, staff, patients, clinical facilities and/or operations or any member of the public.
- Text, photos, emails or videos that are demeaning or insulting to others may not be used and/or posted.
- Some clinical affiliation agencies prohibit the use of cell phones and other electronic devices.
- Personal information about students, faculty, staff, patients, clinical sites and/or operations may NOT be shared on networking sites, cell phones, or through other electronic media without written permission from all parties involved.
- Computers and cell phones are not to be used during class or clinical time for social networking, texting, emailing or other recreational use.
- All students are required to view the National Council of State Boards of Nursing video on "Social Media Guidelines for Nurses" located at https://www.ncsbn.org/347.htm
- Students are expected to follow and remain in compliance with the nursing "Guidelines for Professional Conduct"

Students should be aware that information posted on any social media or website that violates College Policies or Guidelines for Professional Conduct outlined in this handbook, may result in disciplinary action up to and including termination from the program. Furthermore, such violations can place the student at risk for civil and criminal penalties.

Program Curricula

Students are encouraged to review the <u>Program Curricula</u> to review the courses they will take in their program.

Nursing Course Contact Hours

Lecture: 1 credit = 1 contact hr. Lab: 1 credit = 2 contact hrs. Clinical: 1 credit = 3 contact hrs.

Course			Total Contact Hours		
No.	Course Name	Credits	Lecture	Lab	Clinical
NRSG 100	Fundamentals of Nursing	3	48		
NRSG 102	Medical Surgical Nursing I	3	48		
NRSG 105	Medical Surgical Nursing I Clinical	2			96
NRSG 106	Pharmacology for Nursing	3	48		
NRSG 110	Medical Surgical Nursing II	3	48		
NRSG 111	Medical Surgical Nursing II Clinical	2			96
NRSG 112	Maternal Child Nursing	3	48		
NRSG 113	Maternal Child Nursing Clinical	2			96
NRSG 115	Nursing Lab	3		96	
NRSG 116	Geriatric/Complex MS III PN	4	64		
NRSG 117	Geriatric/Complex MS III PN Clinical	2			96
NRSG 128	Practice Issues for PN	2	16	32	
	Total Nursing Course Contact Hours	32	320	128	384

ASN Traditional Track Courses: Credit & Contact Hours

Course			Total Contact Hours		
No.	Course Name	Credits	Lecture	Lab	Clinical
NRSG 100	Fundamentals of Nursing	3	48		
NRSG 102	Medical Surgical Nursing I	3	48		
NRSG 105	Medical Surgical Nursing I Clinical	2			96
NRSG 106	Pharmacology for Nursing	3	48		
NRSG 110	Medical Surgical Nursing II	3	48		
NRSG 111	Medical Surgical Nursing II Clinical	2			96
NRSG 115	Nursing Lab	3		96	
NRSG 126	Mental Health Nursing	2	32		
NRSG 127	Mental Health Nursing Clinical	1			48
NRSG 200	Complex MS for ASN	3	48		
NRSG 201	Complex MS for ASN Clinical	4			192
NRSG 206	Nursing Care Childbearing Childrearing Families	4	64		
NRSG 207	Nursing Care Childbearing Childrearing Families Clinical	2			96
NRSG 208	Practice Issues for ASN	2	16	32	
	Total Nursing Course Contact Hours	37	352	128	528

Course		Total Contact Hour			s/Semester	
No.	Course Name	Credits	Lecture	Lab	Clinical	
*NRSG 122	Introduction to ASN Transition	5	80			
NRSG 125	LPN to ASN Transition Lab	1	4	24		
NRSG 126	Mental Health Nursing	2	32			
NRSG 127	Mental Health Nursing Clinical	1			48	
NRSG 200	Complex MS for ASN	3	48			
NRSG 201	Complex MS for ASN Clinical	4			192	
NRSG 206	Nursing Care Childbearing Childrearing Families	4	64			
NRSG 207	Nursing Care Childbearing Childrearing Families Clinical	2			96	
NRSG 208	Practice Issues for ASN	2	16	32		
	Total Nursing Course Contact Hours	24	244	56	336	

LPN to ASN Transitional Track Courses: Credit & Contact Hours

*Not required for those who graduated from the Ivy Tech Practical Nursing program within the last two (2) years. **Not required if separate pharmacology course was taken in the Practical Nursing program.

Medical Assistant to ASN Transitional Track Courses: Credit & Contact Hours

Course			Total Semester Hours/Semester		
No.	Course Name	Credits	Lecture	Lab	Clinical
NRSG 122	Introduction to ASN Transition	5	80		
NRSG 123	Transition to ASN Lab/Clinical	3		32	96
NRSG 106	Pharmacology for Nursing	3	48		
NRSG 126	Mental Health Nursing	2	32		
NRSG 127	Mental Health Nursing Clinical	1			48
NRSG 200	Complex MS for ASN	3	48		
NRSG 201	Complex MS for ASN Clinical	4			192
NRSG 206	Nursing Care Childbearing Childrearing Families	4	64		
NRSG 207	Nursing Care Childbearing Childrearing Families Clinical	2			96
NRSG 208	Practice Issues for ASN	2	16	32	
	Total Nursing Course Contact Hours	29	288	64	432

Military Medic to ASN Transitional Track Courses: Credit & Contact Hours

Course			Total Semester Hours/Semester		
No.	Course Name	Credits	Lecture	Lab	Clinical
NRSG 122	Introduction to ASN Transition	5	80		
NRSG 123	c Transition to ASN Lab/Clinical	3		32	96
NRSG 106	Pharmacology for Nursing	3	48		
NRSG 126	Mental Health Nursing	2	32		
NRSG 127	Mental Health Nursing Clinical	1			48
NRSG 200	Complex MS for ASN	3	48		

NRSG 201	Complex MS for ASN Clinical	4			192
	Nursing Care Childbearing Childrearing				
NRSG 206	Families	4	64		
	Nursing Care Childbearing Childrearing				
NRSG 207	Families Clinical	2			96
NRSG 208	Practice Issues for ASN	2	16	32	
	Total Nursing Course Contact Hours	29	288	64	432

Paramedic to ASN Transitional Track Courses: Credit & Contact Hours

Course			Total Semester Hours/Semester		
No.	Course Name	Credits	Lecture	Lab	Clinical
NRSG 122	Introduction to ASN Transition	5	80		
NRSG 123	Transition to ASN Lab/Clinical	3		32	96
NRSG 106	Pharmacology for Nursing	3	48		
NRSG 126	Mental Health Nursing	2	32		
NRSG 127	Mental Health Nursing Clinical	1			48
NRSG 200	Complex MS for ASN	3	48		
NRSG 201	Complex MS for ASN Clinical	4			192
NRSG 206	Nursing Care Childbearing Childrearing Families	4	64		
NRSG 207	Nursing Care Childbearing Childrearing Families Clinical	2			96
NRSG 208	Practice Issues for ASN	2	16	32	
	Total Nursing Course Contact Hours	29	288	64	432

General Education Courses www.ivytech.edu

Nursing Course Descriptions

http://www.ivytech.edu/academics/courses-curriculum.html

NOTE: Courses and curriculum are under continual review and revision. For the most current information, please go to <u>http://ivytech.edu/nursing/</u>.

Academic Year 2023-2024 <u>Estimated</u> Program Costs								
Item	PN Program 4 Semesters - 45 Total Credit Hours	ASN Traditional Program 5 semesters - 69 Total Credit Hours	LPN to ASN Transition Track 4 semesters - 56 Total Credit Hours#	Paramedic to ASN Transition Track 4 semesters - 61 Total Credit Hours#	Medical Assistant to ASN Transition Track 4 semesters - 61 Total Credit Hours#	Military Medic to ASN Transition Track 4 semesters - 61 Total Credit Hours#		
IN-STATE Tuition for 12 credits or more per semester @\$2,243.25 (summer tuition \$0 if full time in spring and fall)	\$6,729.75 (Includes books and most ancillary items)	\$11,216.25 (Includes books and most ancillary items)	\$6,729.75 (Includes books and most ancillary items)	\$6,729.75 (Includes books and most ancillary items)	\$6,729.75 (Includes books and most ancillary items)	\$6,729.75 (Includes books and most ancillary items)		
*IN-STATE Tuition (\$149.55 per credit hour)	\$6,729.75	\$10,318.95	\$8,374.80	\$9,122.55	\$9,122.55	\$9,122.55		
OUT OF STATE Tuition for 12 credits or more @ \$4,388.55 (summer tuition \$0 if full time in spring and fall)	\$13,165.65 (Includes books and most ancillary items)	\$17,554.20 (Includes books and most ancillary items)	\$13,165.65 (Includes books and most ancillary items)	\$13,165.65 (Includes books and most ancillary items)	\$13,165.65 (Includes books and most ancillary items)	\$13,165.65 (Includes books and most ancillary items)		
*OUT OF STATE Tuition (\$292.57 per credit hour)	\$13,165.65	\$19,302.62	\$16,383.92	\$17.846.77	\$17.846.77	\$17.846.77		
Books (estimate for entire program)	\$3,000	\$4,000	\$4,000	\$4,000	\$4,000	\$4,000		
Technology Fee (\$75 per semester)	\$300	\$375	\$300	\$300	\$300	\$300		
ATI Basic Package (non-refundable)	\$575	\$690	\$690	\$690	\$690	\$690		
NRSG 128 Course Fee-ATI NCLEX Live Review (non-refundable)	\$362	NA	NA	NA	NA	NA		
NRSG 208 Course Fee-ATI NCLEX Live Review (non-refundable)	NA	\$362	\$362	\$362	\$362	\$362		
Nursing Fee (\$125 per semester following admission to and throughout <u>enrollment in</u> <u>nursing program</u>)	\$375 (x 3 nursing course semesters - estimate only)	\$500 (x 4 nursing course semesters - estimate only)	\$375 (x 3 nursing course semesters - estimate only)	\$375 (x 3 nursing course semesters - estimate only)	\$375 (x 3 nursing course semesters - estimate only)	\$375 (x 3 nursing course semesters - estimate only)		
Physical Exam, Immunizations, & Fit Testing	Varies	Varies	Varies	Varies	Varies	Varies		
CPR (BLS) Certification for	Varies	Varies	Varies	Varies	Varies	Varies		

the Health Care Provider						
Background Check & Drug Screen	\$96	\$96	\$96	\$96	\$96	\$96
Background Check & Drug Screen Annual Recheck	\$70	\$70	\$70	\$70	\$70	\$70
Clinical Document Manager/Clinical Placement Manager	\$70 (estimate)	\$140 (estimate)	\$70 (estimate)	\$70 (estimate)	\$70 (estimate)	\$70 (estimate)
Uniforms & Other Supplies	\$300	\$300	\$300	\$300	\$300	\$300
*IN-STATE Total Estimated Program Costs (if full time each semester with Ivy+ tuition)	\$11,807.75+	\$17,74925+	\$12,992.75+	\$12,992.75+	\$12,992.75+	\$12,992.75+

#ASN Transition Tracks include an additional 19 credit hours of verified credit (at no charge) awarded after successful completion of NRSG 122 and NRSG 123 or NRSG 125.

Expected Nursing License & Application Fees

GRADUATE LPN or RN License	\$289.45-\$314.45	\$289.45-\$314.45	\$289.45-\$314.45	\$289.45-\$314.45			
Fees	NOTE: The \$50	NOTE: The \$50	NOTE: The \$50	NOTE: The \$50			
NCLEX exam fee (\$200)	License	License	License Application	License			
Indiana State Board of	Application Fee is	Application Fee is	Fee is required to be	Application Fee is			
Nursing (ISBN) background	required to be	required to be	submitted to the	required to be			
check fee (\$39.45)	submitted to the	submitted to the	ISBN in early	submitted to the			
ISBN License Application Fee	ISBN in early	ISBN in early	February for any	ISBN in early			
(\$50-\$75)	February for any	February for any	May graduates.	February for any			
	May graduates.	May graduates.		May graduates.			

NOTE: Costs are estimates only and may be subject to change; costs for GRADUATE NURSING PICTURES and PINS vary. Costs may vary depending on program progression.

*These are estimates only. Please visit <u>https://www.ivytech.edu/tuition/</u> for detailed information about tuition and fees and textbooks.