


Financial Aid Checklist

This booklet provides a step-by-step guide for completing the financial aid process at the Ivy Tech - Anderson campus.



Financial Aid Process Overview

Step 1: Complete FAFSA

Submit your FAFSA application at studentaid.gov using Ivy Tech School

Code: 009917

Step 3: Apply for Additional Aid

If needed, apply for scholarships and student loans from your Mylvy account.

Step 5: Set Up Refund Preference

Choose how to receive any remaining funds after tuition and fees payment from your Mylvy account.

Step 2: Complete Financial Aid Requirements

After the FAFSA is completed and received by Ivy Tech, students should check their Mylvy account for any finanical aid requirements.

Step 4: View/Pay eBill

Follow this step on how to view and pay your eBill from your Mylvy account.



ivytech.edu/myivy



Complete the FAFSA

Submit Your Application

Complete the Free Application for Federal Student Aid (FAFSA) at studentaid.gov. (Ivy Tech School

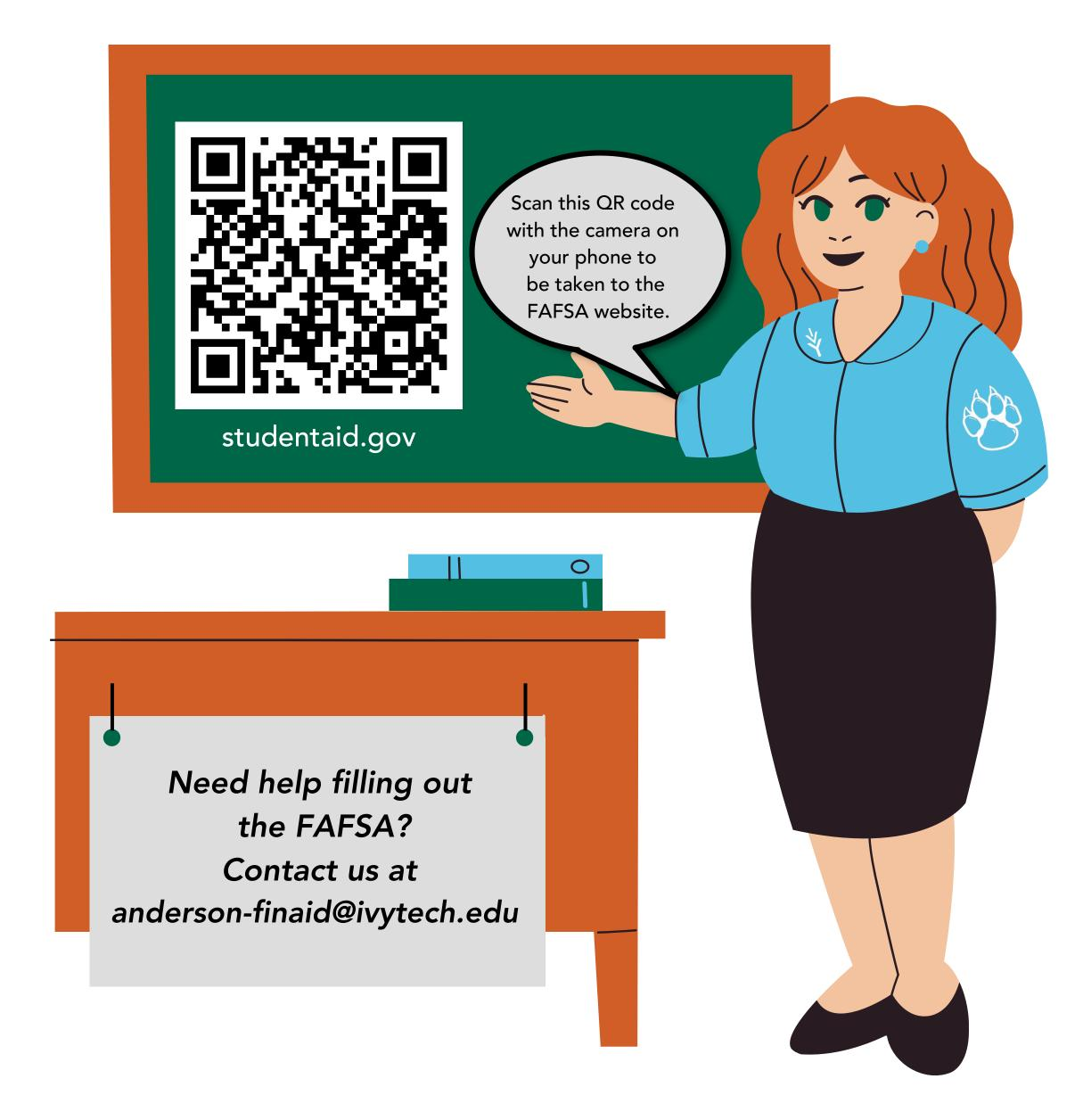
Code: 009917)

Get Help If Needed

Contact us for assistance with filling out your FAFSA application.

Allow Processing Time

It can take up to 10 days for Ivy Tech to receive your FAFSA after you submit it.



Complete Financial Aid Requirements

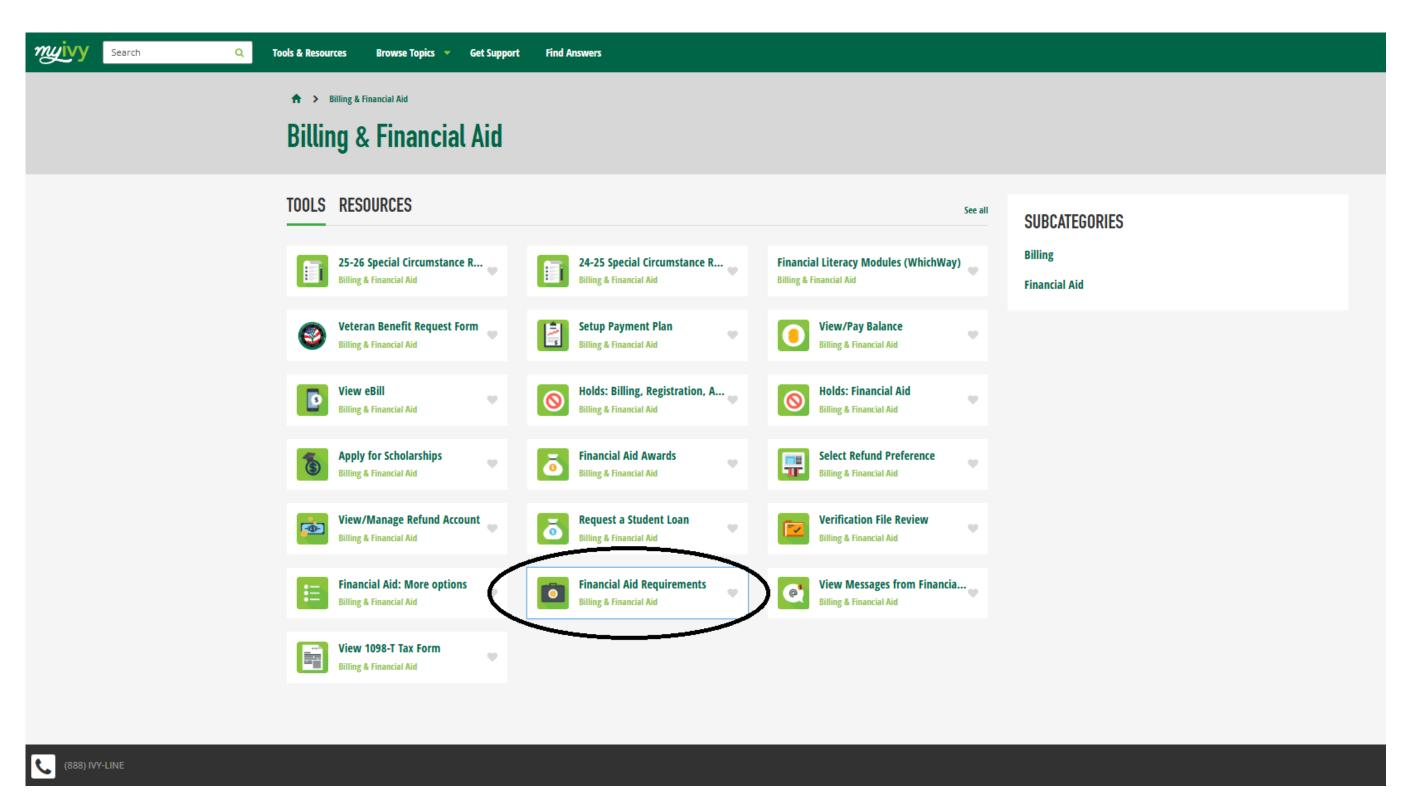


Log into your Mylvy

Select "Browse Topics"

Select "Billing & Financial Aid" from the drop-down menu

Select "Financial Aid Requirements"

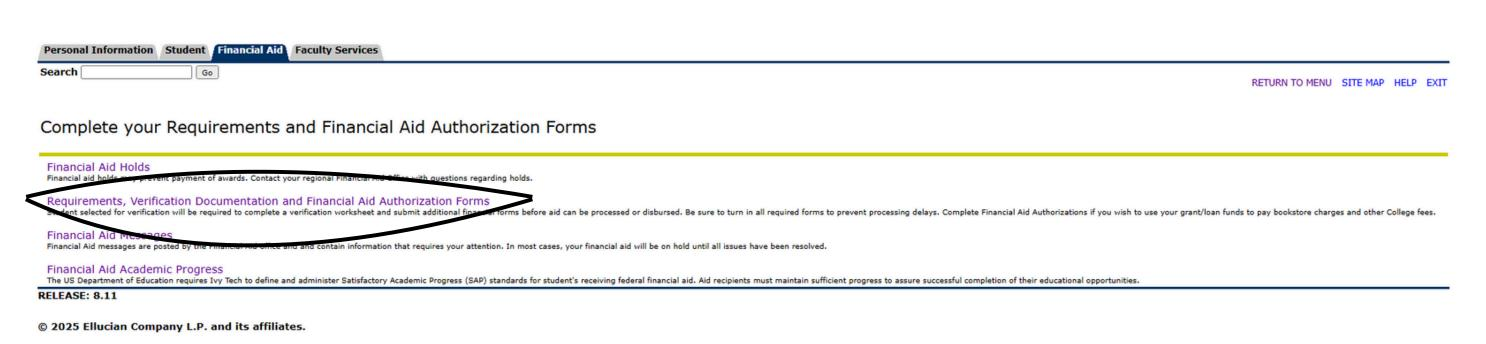


Complete Financial Aid Requirements Cont.



Free Application for Federal Student Aid (FAFSA) | Completed, Thank You | Feb 21, 2025

Select Another Aid Year



CHANGING LIVES Personal Information Student Financial Aid Faculty Services Go RETURN TO MENU SITE MAP HELP EXIT Eligibility Requirements for Award Year 2025-2026 Apr 11, 2025 04:21 pm Student Requirements | Financial Aid Messages | Holds | Academic Progress Unsatisfied Requirements As of Date Fund Term Requirement Status Feb 21, 2025 Admissions Requirements Requested, --You are currently classified as an Inactive student because you have not enrolled at Ivy Tech for more than 2 years. We cannot process your financial aid file if you are inactive. If you wish to re-enroll, you must submit a Please Submit new admissions application at https://ivytech.edu/apply-now. Our application is free and it takes less than 10 minutes to complete. The process can be completed online and no paperwork is required. If you have any questions about completing your application for admission, contact us at 888-IVY-LINE or https://ivytech.edu/chat. Graduate / Professional Degree on FAFSA Requested, Feb 21, 2025 Please Submit --You reported on your FAFSA that your grade level for this academic year is Master's, Doctorate, or Graduate Certificate program (MA, MBA, MD, JD, PhD, EdD, etc.). Because Ivy Tech does not offer these programs, we cannot determine your financial aid eligibility. Please correct your FAFSA (https://studentaid.gov/fafsa) to indicate you are not working on a Master's, Doctorate or Graduate certification for this award year. You may be required to add parent information to your FAFSA as a result of this correction. The Requirements link enables you to download the form necessary to complete the specific requirement or transfers you to another page to satisfy the requirement. Satisfied Requirements As of Date Fund Term Requirement Status

[Award for Aid Year | Award History | Loan Application History | Student Detail Schedule | Withdrawal Information | Monitor Your Financial Aid Status]

5

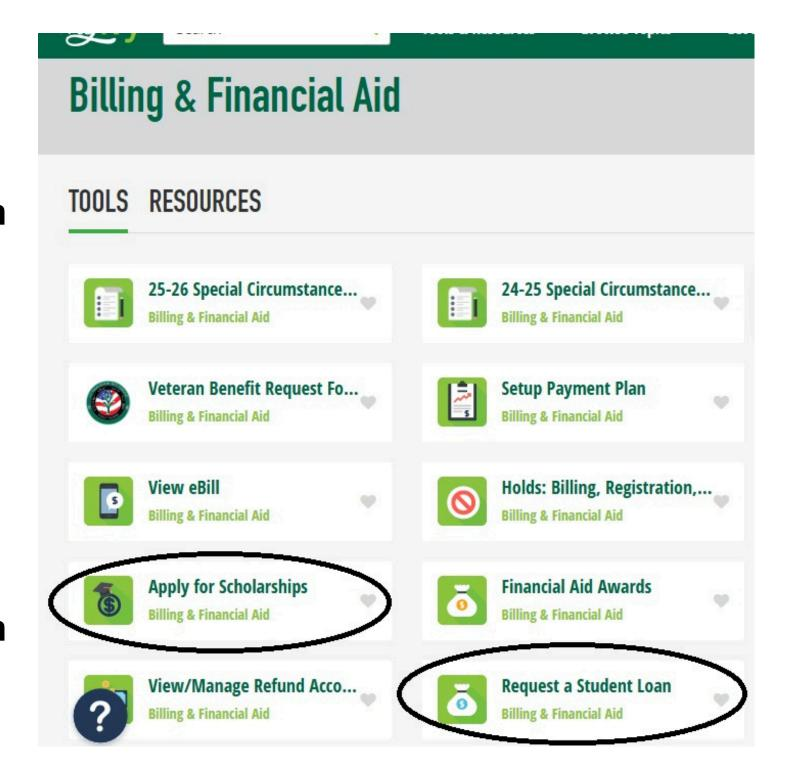
Apply for Additional Financial Aid (if needed)

Scholarships

- 1. Log into your Mylvy
- 2. Select "Browse Topics"
- 3. Select "Billing & Financial Aid" from the drop-down menu
- 4. Select "Apply for Scholarships"

Student Loans

- 1. Log into your Mylvy
- 2. Select "Browse Topics"
- 3. Select "Billing & Financial Aid" from the drop-down menu
- 4. Select "Request A Student Loan"



*Please note, you must be enrolled in at least 6 credit hours and be in Good Standing (SAP/Satisfactory Academic Progress) to be eligible for student loans.



Scan this QR code with the camera on your phone to learn more about Scholarships.





Student Loans



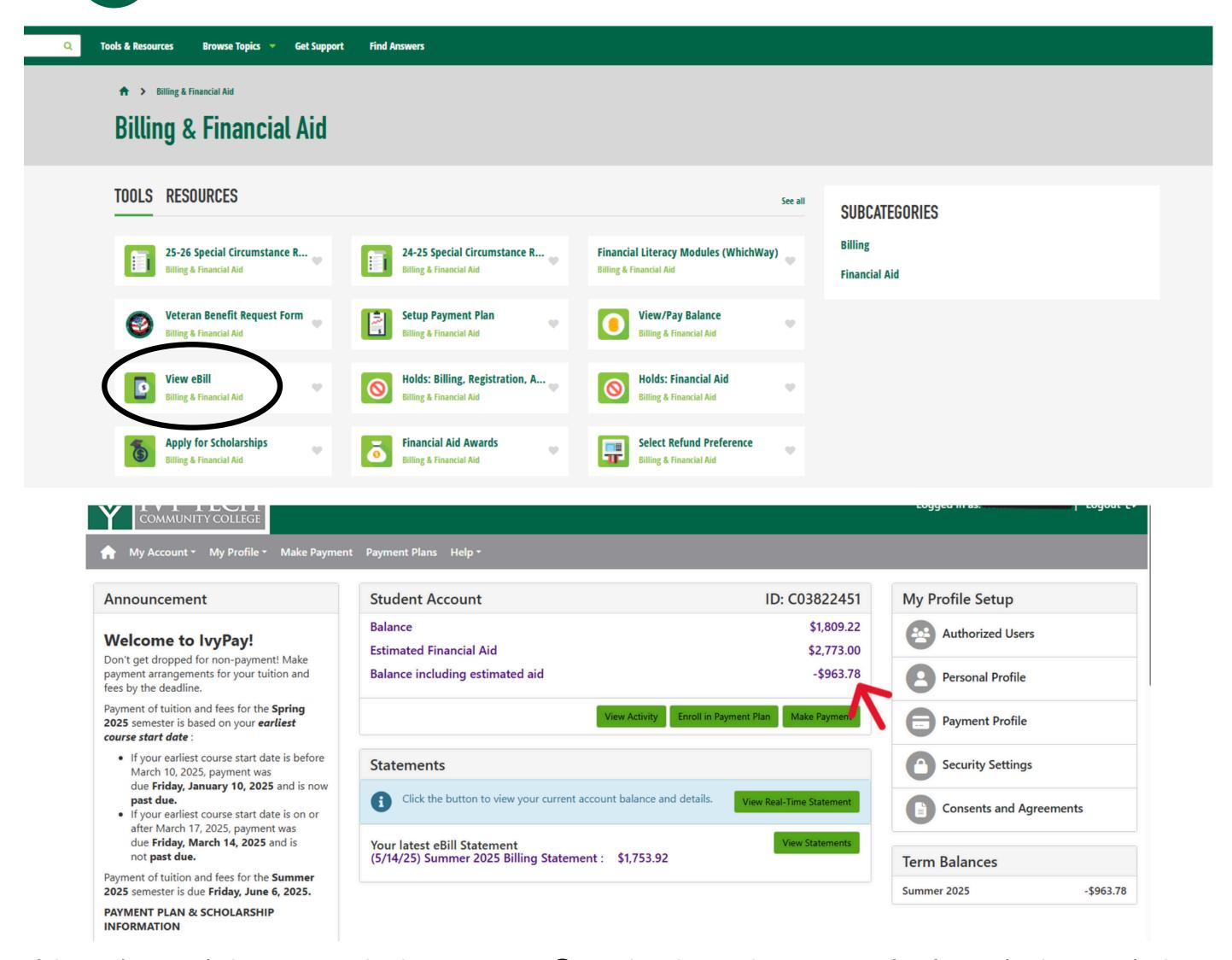


Scan this QR code with the camera on your phone to learn more about Student Loans.



View/Pay eBill

- 1 Log into your Mylvy
- 2 Select "Browse Topics"
- 3 Select "Billing & Financial Aid" from the drop-down menu
- 4 Select "View eBill"



- If the "Balance including estimated aid" is a positive (+) number that is what you owe after financial aid was applied.
 - You will need to make payment arrangements by selecting either "Enroll in Payment Plan" or "Make Payment"
- If the "Balance including estimated aid" is a negative number that is the amount of your Refund.
 - You will need to set up your Refund Preference (See next page for instructions on "Set Up Your Refund Preference)

Set Up Your Refund Preference

Any refundable financial aid award funds remaining after paying your balance will be refunded to you.



Log into your Mylvy



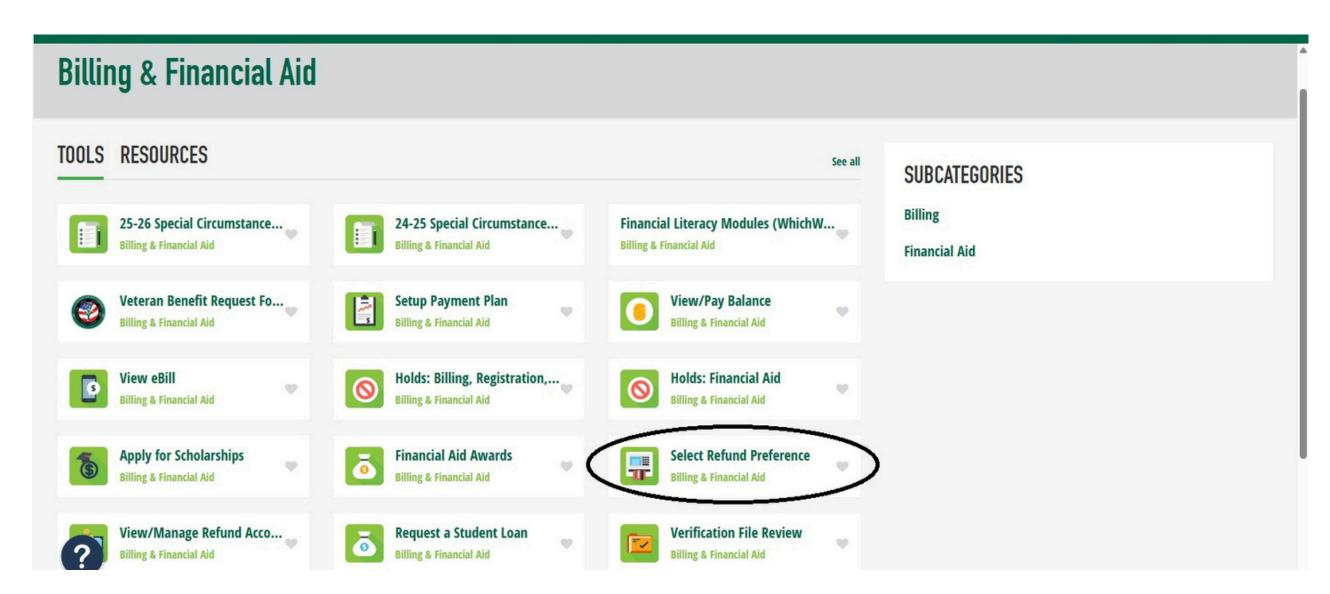
Select "Browse Topics"



Select "Billing & Financial Aid" from the drop-down menu



Select "Select Refund Preference"



Scan this QR code with
the camera on your phone
to learn more about
Financial Aid Refunds, including
posting dates and whe to expect
your refund.



Financial Aid Refunds







Contacts


Financial Aid

Kady Finnerty
Director of Financial Aid
anderson-finaid@ivytech.edu
765-643-7133 Ext. 2089

Ivy Tech - Anderson campus

Assists with FAFSA, verification requirements, scholarships, and student loans.

Book Time with Kady Finnerty





Bursar

Brittany Garrett
Accounts Receivable Assistant
anderson-bursar@ivytech.edu
765-643-7133 Ext. 2053
Ivy Tech - Anderson campus

Assists with refund preference, refund status, payments, and billing inquiries.